

Electrical safety costs little ...

... a human life is priceless





Electrical safety in hospitals is vital

The benefits offered by modern medical knowledge and technical equipment are overruled by unexpected loss of electrical power.

In certain medical rooms like ICU, OT, time is of the essence and the absolute reliability of electrical systems is of vital importance.

Safe and secure electrical power systems

Bender systems have provided the answer for reliable and cost effective electrical safety solutions for healthcare facilities for over 70 years. Hospitals around the world rely on Bender products and the technical support of Bender engineers, where the safety of patients and the critical performance of their medical electrical equipment is at stake.

Bender - Electrical safety in hospitals

Bender – Your partner in the application of the new international standard for electrical safety in hospitals

Bender is acknowledged as the expert in the design and installation of power systems according to the international standard IEC 60364-7-710: 2002-11: Electrical installations of buildings – Requirements for special installations or locations – medical locations. Bender systems are specially developed for electrical safety management in health care facilities. They provide early detection of critical errors or insulation deteriorations in electrical systems and of medical electrical equipment.

Principles for an electrical safety management in healthcare facilities

- Insulation faults must not lead to a power failure.
- Fault currents in an electrical system must be reduced to an uncritical level.
- Permanent monitoring of the power supply for medical locations must be guaranteed.
- Fault repairs must be able to be planned in advance to suit patient needs and maintenance purposes.
- The provision of clear unambiguous labelling of power outlets and distribution switchboards with readily available system documentation.

Optimal electrical safety

Whoever takes responsibility for the building or running of a hospital or any other healthcare facility has to ensure a maximum of electrical safety.

Bender is a reliable partner worldwide developing the appropriate system solution in accordance with the international standard IEC 60364-7-710: 2002-11 HD 60364-7-710.

As there can be no compromise concerning the safety of patients and staff, we create flexible solutions for your needs. Let us be your partner and take advantage from our expert knowledge

...in the design stage

- Professional advice
- Design support
- Drafting of invitation to tender

...during the installation

- Installation of devices and systems
- Functional test and commissioning
- Fault location/fault clearance
- Adaptation/optimisation
- Operator training

...and later on

- Support
- Inspection/maintenance
- Repair/spares
- Retro-fitting, modifications, extensions

Content

Bender – Electrical safety in hospitals	
Safe and secure electrical power systems	3
Bender: your partner in the application of the new international Standard for electrical safety in hospitals	3
Optimal electrical safety	3
 Five most important topics concerning electrical safety in healthcare facilities as follows 	3
A. Which power supply system ensures maximum safe	ty?
Safety standards in medical locations	6
The highest demands are made in Group 2 medical locations	6
■ The IT system in medical locations	7
■ The IT system transformer	8
The insulation monitoring device	8
B. How do you avoid dangerous overloads?	
Load and temperature monitoring	9
C. How do you inform your staff?	
Remote alarm indicator and test combination MK series	s10
D. How do you avoid dangers in case of public electrici supply failure?	ty
■ Three supply options for IT systems1	1 – 12
E. What else can you do for increased safety?	
 Insulation fault location in IT systems with the EDS461 system, for intensive care units and operating theatres TN-S systems: advance information with RCM and RCMS 	
= 111 3 3/3tems. davance information with hely did news	17

The complete solutions	16
ISOMETER® IR427 + MK7 Insulation-, load- and temperature monitoring device	18
ISOMETER® isoMED427P Insulation-, load- and temperature monitoring device	20
ISOMETER® IR426-D47 Insulation monitoring device for operating theatre lamps	22
MK2007 Remote alarm indicator and test combination	24
MK2430 Remote alarm indicator and test combination	26
LINETRAXX® CMS460-D4-2 Three phase loads monitoring	28
Alarm and control panels	30
ATICS® Transfer switching and monitoring devices	32
IT System Distribution Boards for Operating Theatre and Intensive Care	34
EDS151 Insulation fault location system	35
EDS461 Insulation fault location system	36
Power supply units	37
ES710 Single-phase isolating transformer	40
DS0107 Three-phase isolating transformer	41
LINETRAXX® Power Quality and Energy Measurement For transparency in electrical installations	42
Bender communication solutions	44
References	46

We want to inform you about the five most important topics concerning electrical safety in healthcare facilities as follows:

- Which power supply system ensures maximum safety?
- B How do you avoid dangerous overloads?
- How do you inform your staff?
- How do you avoid dangers in case of public electricity supply failure?
- What else can you do for increased safety?



Which power supply system ensures maximum safety?

Safety standards in medical locations

According to IEC 60364-7-710: 2002-11, the medical procedures carried out in a room, define the group classifications of medical locations.

710.3.5 Group 0

Medical locations where no applied parts are intended to be used.

710.3.6 Group 1

Medical locations where applied parts are intended to be used, as follows:

- Externally
- Invasively to any part of the body, but not to the heart, except where 710.3.7 applies.

710.3.7 Group 2

Medical locations where applied parts are intended to be used in applications such as intracardiac procedures, operating theatres and vital treatment where failure of the supply can cause danger to life.

The highest demands are made in Group 2 medical locations

A first fault must not result in power supply interruption and hence to failure of life-support equipment.

IEC 60364-7-710: 2002-11 requires the IT system (unearthed system) for all Group 2 medical locations

710.413.1.5

In Group 2 medical locations, the medical IT system shall be used for:


- Circuits supplying medical electrical equipment and systems intended for life-support or surgical applications
- Other technical equipment in the patient environment

The following rooms are of special concern:

- Anaesthetic rooms
- Operating theatres
- Operating preparation rooms
- Operating recovery rooms
- Heart catheterization rooms
- Intensive care rooms
- Angiographic examination rooms
- Premature baby rooms









IT systems (unearthed systems)

- for a reliable power supply

The IT system in medical locations

The use of an IT system is the backbone of a reliable power supply in medical locations. Contrary to an earthed system (TN system) there is no conductive connection between active conductors and the protective earthing conductor within the IT system.

Thus four essential demands are met:

- When a first insulation fault occurs the power supply is not interrupted by the tripping of a protective device.
- Medical electrical equipment continues to function.
- Fault currents are reduced to an uncritical level for patient and medical staff.
- No panic breaks out in the operating theatre because power failure is averted.
- Many national and international standards regard the use of the IT system as the backbone of a safe power supply in medical locations, for example:

Special brochure for: NEC/NFPA/UL/CSA/JES/AS

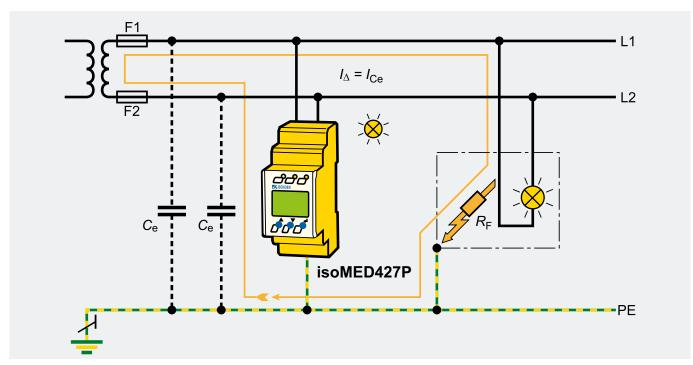


http://bender-us.com/solutions/healthcare.aspx

Internation	nal: IEC 60364-7-710
Germany:	DIN VDE 0100-710
Austria:	ÖVE-EN7/ÖNORM E 8007/A1
France:	NFC 15-211
Italy:	CEI 64-8
Brazil:	NBR 13.534
UK:	BS 7671 GN7/HTM06-01
Norway:	NEK 400-7-710

Spain:	UNEE 20460-7-710
Belgium:	T 013
Finland:	SFS 6000/HD60364-7-710
Hungary:	MSZ 2040 HD 60364-7-710
Ireland:	ETCI 10.1
Netherlands	: NEN 1010
Slovakia:	STN 33 2000-7-710 (332000)
South-Africa	: SANS10142-1

Russia:	GOST 50571.28
China:	GB16895//GB50333
Indonesia:	SNI 0225:2011/BAB 8.27
Malaysia: N	AS IEC 60364-7-710:2009 / MS 2366:2010
South Korea: Electrotechni	KS C IEC 60364-7-710 / ical Regulation Article 249
Thailand: TISI	2433-2555/มอก 2433-2555
Vietnam:	TCVN 7447-7-710





Insulation monitoring – safety plus thanks to advance information

The medical IT system consists of an isolating transformer, a monitoring device to monitor the insulation resistance, transformer load and temperature and a remote alarm indicator and test combination, installed in the operating theatre or at a manned nurse station nearby. Continuous insulation monitoring (IEC 60364-7-710: 2002-11, section 413.1.5) ensures that a deterioration in insulation resistance is immediately detected and signalled but (this is the decisive factor) there is no power supply interruption and continuity of operation is guaranteed.

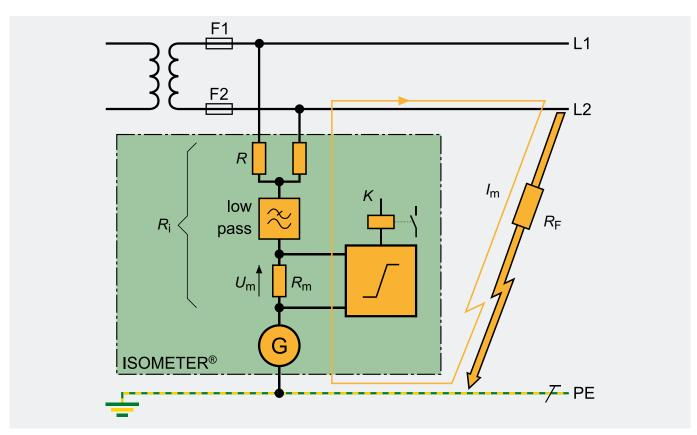
The IT system transformer

In accordance with IEC 60364-7-710: 2002-11, section 512.1.6, the rated output of the transformer shall not be less than 0.5 kVA and shall not exceed 10 kVA. Single-phase transformers shall be used. The secondary voltage shall not exceed AC 250 V, even if three-phase systems are fitted. Three-phase systems are allowed for three-phase loads only.

The insulation monitoring device

The insulation monitoring device isoMED427P is a vital unit to ensure the availability of the IT system. Connected between system and earth, it continuously monitors the insulation resistance. The integrated AMP measuring principle allows insulation faults even with DC components to be precisely recorded and indicated.

Simultaneously, the ISOMETER® isoMED427P monitors the load current and the temperature of the transformer. Additionally it meets the requirements of IEC 60364-7-710: 2002-11, section 413.1.5 and IEC 61557-8, AnnexA: 2007-01.



Function principle of insulation monitoring

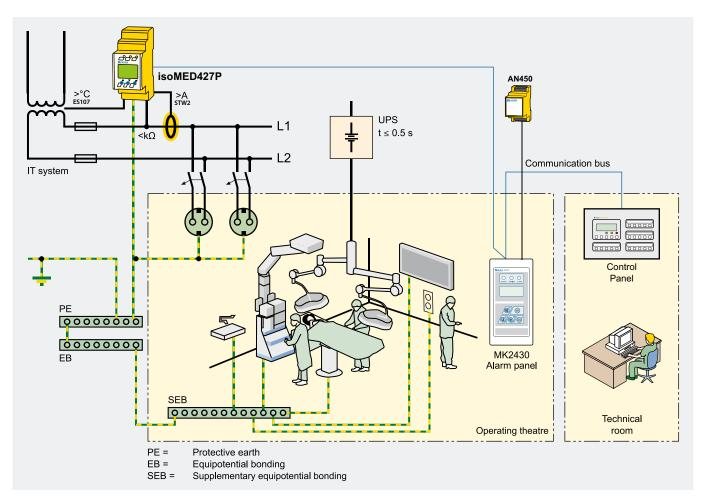
How do you avoid dangerous overloads?

Load and temperature monitoring

The load an IT system transformer can put at the user's disposal is not endless. Therefore monitoring of overload and transformer temperature according to IEC 60364-7-710 2002-11, section 413.1.5 is required.

- Measurement and indication of excessive heating of the transformer sensed by PTC resistors. [>°C]
- Measuring and recording of the load current sensed via measuring current transformers. [>A]
- Thus, an overload of the system can effectively be signalled and the staff is informed by an optical and acoustical signal, so that the load can be reduced by switching off unnecessary equipment.

In the main feeder of the IT system transformer, overcurrent protective devices are only used for protection against short-circuits, so that an overload does not lead to a power failure. Consequently the running of the medical technical equipment is not at any risk.



IT system with load and temperature monitoring

C

How do you inform your staff?

Continuous information about the status of the electrical installation is vital where reliability of supply is of paramount importance.

Remote alarm indicator and test combination MK series

The remote alarm indicator and test combinations of the MK series meet the requirements of IEC 60364-7-710: 2002-11, section 413.1.5, for modern information and communication systems in hospitals in various ways. Installed in medical locations, the MK series provides audible and visual signals, to immediately inform the staff.

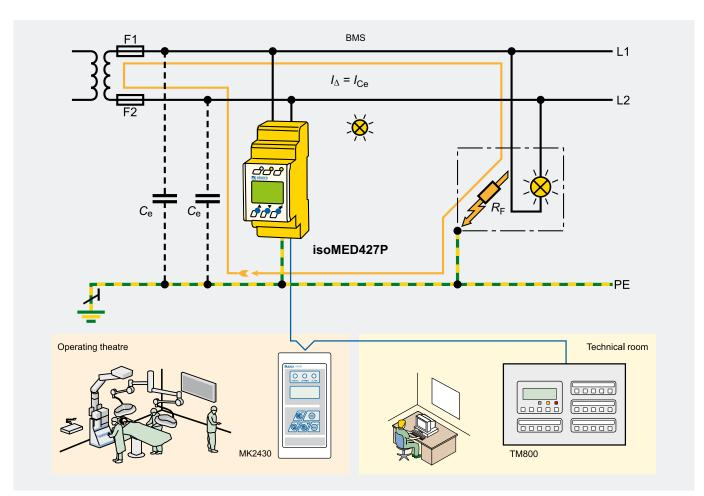
The MK2430 contains a seven-segment-display to indicate the insulation resistance and the load current as well as various alarm LEDs and buttons for "Isometer testing" and "buzzer off".

The LC text display of MK2430 only shows the important information required in a given situation, in this way confusion caused by a flood of information is prevented. As users have the choice of 16 national languages, the MK2430 is perfectly designed for international use.

The MK2430 version allows programming of individual alarm text messages, for eight additional digital inputs from other electrical equipment (e. g. monitoring of medical gases) via the bus.

Cost-saving installation

The exchange of information between the ISOMETER® isoMED427P and the MK series takes place via a time and cost-saving installation of a two-wire bus. This facilitates the installation of simple parallel indications and information networks.



Staff information with MK2430



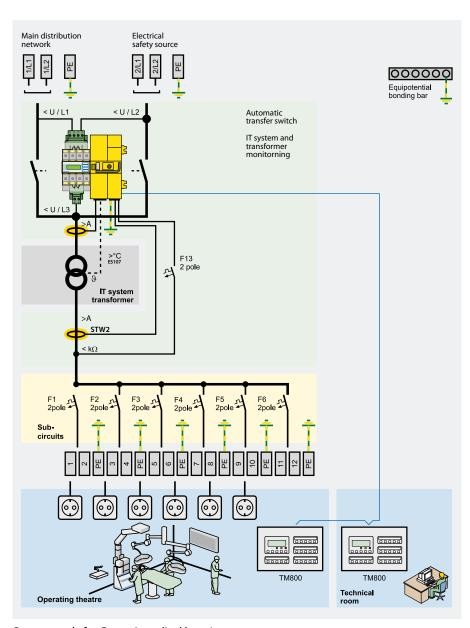
How do you avoid dangers in case of public electricity supply failure?

Due to the vital importance of electrical safety in hospitals, healthcare facilities mostly have at least two independent sources of power supply at their disposal (e. g. public electricity supply, generators, UPS). In this way, power failures of the public electricity supply do not lead to a failure of medical electrical equipment that exposes patients to danger.

According to IEC 60364-7-710: 2002-11, section 313, in medical locations, the distribution system should be designed and installed to facilitate the automatic changeover from the main distribution system to the electrical safety power source feeding essential loads. This automatic changeover device requires a "safe separation" between systems as defined in IEC 60364-5-536.2.2.4, which does not allow semiconductor devices to be used as isolating devices.

IEC 60364-7-710, section 556.5.2.1.1: In medical locations, a power supply for safety services is required, which, in case of a failure of the normal power supply source, shall be energised to feed the equipment with electrical energy for a defined period of time and within a predetermined changeover period.

Depending on their medical tasks, Group 1 and Group 2 medical locations have different needs concerning the permitted changeover period and the tolerable duration of a power interruption.



Power supply sources with

... a changeover period < 0.5 s

 Luminaires of operating theatre tables and other essential luminaires for a minimum period of 3 hours.

... a changeover period < 15 s

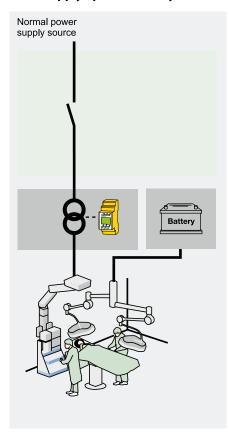
- Safety lighting
- Medical electrical equipment in Group 2 medical locations
- Equipment of medical gas supply
- Fire detection

... a changeover period > 15 s

 Equipment essential for maintaining hospital services (e. g. cooling equipment, cooking equipment, sterilisation equipment)



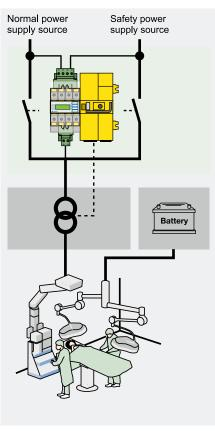
Three supply options for IT systems:



IT system with one supply cables

1. One supply cable

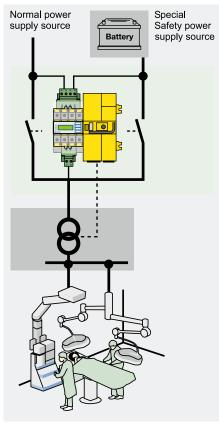
The IT system is supplied by only one supply cable. If the supply cable is interrupted, a complete power failure is tolerated. (This system is not permitted in Germany and Austria).



IT system with two supply cables

2. Two supply cables

The IT system is supplied by two supply cables. In the event the first cable fails, automatic transfer to the second cable, takes place.



IT system with two supply cables and a special safety power supply source

3. Two supply cables but with a safety power source

The second cable derives the power from a special safety power supply source. That ensures the supply of life-support equipment, independently from the external and internal power supply.

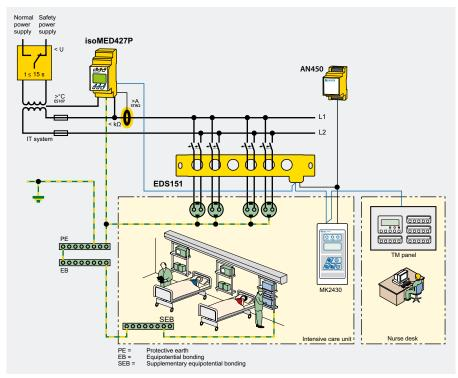
In case, the ATICS® transfer switching device is installed, the following tasks are carried out:

- Voltage monitoring of the preferred and second supply.
- Transfer to the second supply if the voltage at one or several line conductors drops by more than 10 % of the nominal voltage.
- Monitoring of the switching elements.
- Safe separation between supply lines
- Automatic return to the preferred supply on recovery of its voltage.
- Insulation, load and temperature monitoring of the IT system.

Additionally, the technical staff has optical and acoustical status information of the medical IT system by MK... remote alarm indicators and test combinations.



What else can you do for increased safety? Insulation fault location for critical rooms

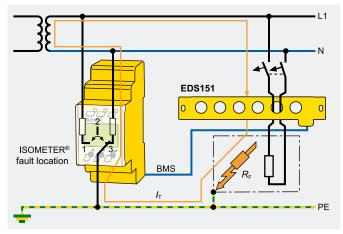


Insulation fault location in IT systems with the EDS151 system

In medical locations, IT systems with

insulation monitoring are intended to supply medical electrical equipment. That ensures reliable power supply, even when a first fault occurs. In addition a fast location and elimination of the insulation fault is required. Particularly in the view of the variety of electrical equipment (e. g. socket outlet circuits) used in intensive care units, insulation fault location is disruptive and costly in terms of time and money. The EDS151 insulation fault location system is the modular solution for this problem. It facilitates precise localisation of insulation faults without disruption to the operation of the power system.

EDS151 insulation fault location system applied in an intensive care unit



Function principle of the EDS151 system

Advantages:

- Insulation fault location during operation
- Fast localisation of faulty circuits/equipment
- Reduced maintenance costs
- Central indication via LC text display at remote alarm indicator and operator panels.

System functions:

- Indication of faulty branch circuits.
- Easily retrofitting with existing installations due to the modular design.
- Measuring current transformers in different sizes and designs.
- Up to 528 sub circuits can be monitored.
- Communication via two-wire connection.
- Universally applicable for all IT systems.

Function principle:

The EDS151 system works in combination with a central insulation monitoring device with integrated pulse generator, e. g. an ISOMETER® isoMED427P. After an insulation fault the isoMED427P starts automatically the fault location by generating a test signal. Its amplitude and duration are limited. The signal flows via the location of the insulation fault and through all measuring current transformers within the insulation fault path. The EDS151 system scans all measuring current transformers.

The EDS151 with its LEDs or the central control and indicating device (e.g. MK2430) provide fault location information.



What else can you do for increased safety? Residual current monitoring for TN-S systems

TN-S systems: advance information with RCM and RCMS

In order to avoid leakage currents, the IEC 60364-7-710 recommends the installation of the TN-S system (five conductors) downstream of the main distribution board of the building. This standard also recommends to monitor the system in order to ensure a high insulation level of all conductors in group 0 and 1 rooms.

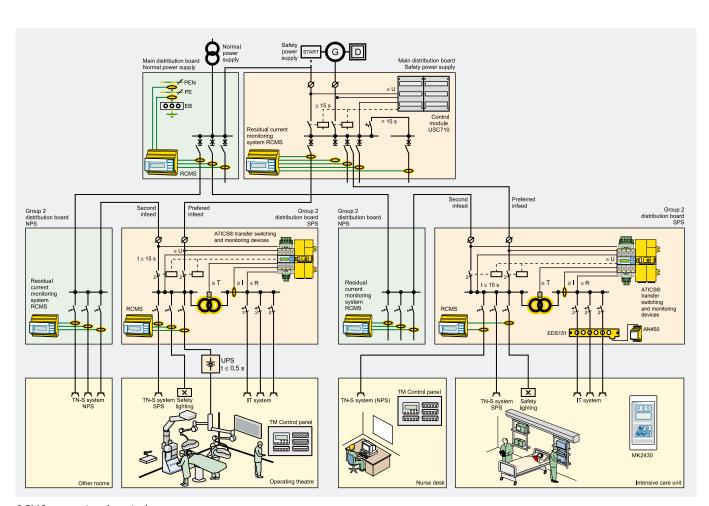
For fulfilling the task of monitoring, the use of RCM (residual current monitors) respectively RCMS (residual current monitoring systems), which detect and indicate fault currents at an early stage instead of unintentional switching off, has proved to be successful.

According to IEC 60364-7-710: 2002-11, the use of the TN-S system (earthed system) in medical locations of Group 2 is restricted to the supply of:

- Circuits for the supply of operating tables.
- Circuits for X-ray units.
- Circuits for large equipment with a rated power greater than 5 kVA.
- Circuits for non-critical electrical equipment (non life support).

Advantages:

- Prewarning before unexpected interruptions occur, prevention of fire risks and damage to property.
- Convenient monitoring of the electrical installation from a central control room.
- Adjustment to the system ambient conditions by individual adjustable response values.



RCMS system in a hospital

NPS = Normal power supply - SPS = Safety power supply

The complete solutions	16
ISOMETER® IR427 + MK7 Insulation-, load- and temperature monitoring device	18
ISOMETER® isoMED427P Insulation-, load- and temperature monitoring device	20
ISOMETER® IR426-D47 Insulation monitoring device for operating theatre lamps	22
MK2007 Remote alarm indicator and test combination	24
MK2430 Remote alarm indicator and test combination	26
LINETRAXX® CMS460-D4-2 Three phase loads monitoring	28
Alarm and control panels	30
ATICS® Transfer switching and monitoring devices	32
IT System Distribution Boards for Operating Theatre and Intensive Care	34
EDS151 Insulation fault location system	35
EDS461 Insulation fault location system	36
Power supply units	37
ES710 Single-phase isolating transformer	40
DS0107 Three-phase isolating transformer	41
LINETRAXX® Power Quality and Energy Measurement For transparency in electrical installations	42
Bender communication solutions	44
References	46

The complete solutions

		Insulatio	Insulation monitoring Devices (IMD)			Indication and control panel		
		222	000	000			1000 0000 0000	
		IR427	isoMED427P	IR426-D47	MK7	MK2007	MK2430	TCP
	Page	18	20	22	18	24	26	30
System	1ph	•	•	-	-	-	-	-
Sys	3ph	-	CMS460-D4-2	-	-	-	-	-
	Insulation	•	•	-		•	•	
b u	Overload	•	•	-		•	•	•
Monitoring	Temperature	•	•	-		•	•	•
W	Fault location	-	•	-	-		•	•
	Changeover	-	-	-	-	-	•	•
	LED	•	•	•		•	•	-
Ę	Text display	-	-	-	-	-	Dot matrix	Grafik
Indication	7-Segment	•	•	•	-	•	-	-
트	Data logging	-	-	-	-	-		•
	Individual text	-	-	-	-	-	•	•
	BMS	-		-	-	•		•
ition	4-wire	•	-	-		-	-	-
Communication	TCP/IP	-	-	-	-	-	-	-
Com	Modbus RTU	-	-	-	-	-	-	-
	Modbus TCP	-	-	-	-	-	-	-
Power supply units	AN450	-	-	-	-	•		-
	ESL0107	-	-	•	-	-	-	-
Transformer for operating theatre lamps	ES710	•	•	-	-	-	-	-
for the	DS0107	-	•	-	-	-	-	-

Three phase loads	Change-over	Insulation fault	location system	Isolating t	ransformer	Power Qualit Measu	y and Energy rement	Communication solutions
00 (000)00		***************************************	999 999 999			50 17 · 30 42 · 03 18 · 05 · 05 · 05 · 05 · 05 · 05 · 05 · 0	5.0	
CMS460-D4-2	ATICS®	EDS151	EDS461	ES710	DS0107	PEM	CP700	COM465XX
28	32	35	36	40	41	42	42	44
-	•	-	-		-	•	•	•
	•	-	-	-	•	•	•	•
-		-	-	-	-	-	•	•
		-	-	-	-	-	•	
-	•	-	-	-	-	-	•	•
-			•	-	-	-	•	
-	•	-	-	-	-	-	•	•
	•	-	-	-	-	•		
Grafik		-	-	-	-	•	•	-
-	-	-	-	-	-	•	-	-
-		-	-	-	-	•	•	•
-	-	-	-	-	-	-		•
•	•			-	-	-	•	•
-	-	-	-	-	-	-	-	-
-	-	-	-	-	-	-	-	1)
-	-	-	-	-	-	•	•	3)
-	-	-	-	-	-		-	2)
-	-	•	-	-	-	-	-	-
-	-	-	-	-	-	-	-	-
-	-	-	-	-	-	-	-	-
•	-	-	-	-	-	-	-	-

only COM465XX only COM461MT only COM462RTU

ISOMETER® IR427 + MK7

Insulation-, load- and temperature monitoring device



The ISOMETER® of the IR427 series is designed to monitor the insulation resistance of AC circuits (medical IT systems). At the same time, the load current and temperature of the IT system transformer can be monitored.

Features:

ISOMETER® IR427

- Insulation monitoring for medical IT systems
- Load and temperature monitoring for IT system transformers
- Adjustable response value for insulation monitoring
- Adjustable load current response value
- Integrated voltage supply for four alarm and test combinations MK7
- Temperature monitoring with PTC thermistor or bimetal switch
- Connection monitoring earth
- LEDs: Power On, Alarm 1, Alarm 2
- Internal/external test button
- Configurable alarm relay: N/O or N/C operation selectable
- Self monitoring with automatic alarm
- Compact two-module enclosure (36 mm)
- Four-wire interface for four alarm indicator and test combinations MK7
- AMP measuring principle for monitoring AC with galvanically connected DC systems (e.g. in power supplies)

Remote alarm indicator and test combination MK7

- Easy-to-clean front foil surface
- Label field
- Panel frame alpine white
- Alarm LEDs: Power On, insulation fault overload, overtemperature
- Test button, mute button
- Standard flush-mounting enclosure 66 mm

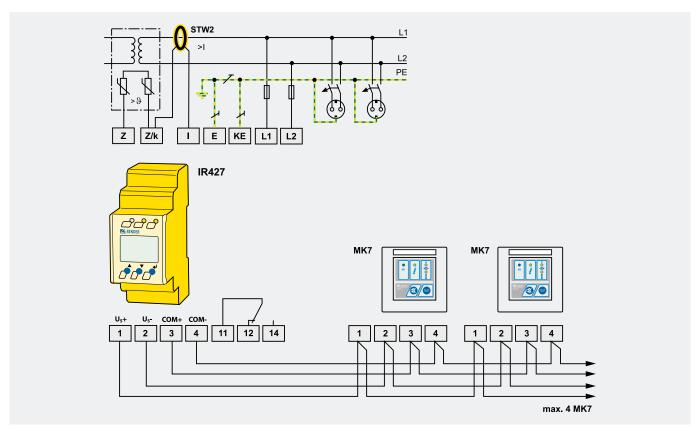
Standards:

The ISOMETER® of the IR427 series complies with the requirements of the device standards:

IEC 60364-7-710, IEC 61557-8, AnnexA: 2007-01 and DIN VDE 0100-710.

Technical data

Rated impulse voltage	4 kV
Supply voltage $U_{\rm S}$	AC 70264 V, 42460 Hz
Insulation monitoring	
Response value R _{an}	50500 kΩ
Relative uncertainty	±10 %
Hysteresis	25 %
Response time $t_{\rm an}$ at $R_{\rm F}=0.5$ x $R_{\rm an}$ and $C_{\rm e}=0.5~\mu{\rm F}$	≤ 5 s
Permissible system leakage capacitance C_e	≤ 5 µF
Load current monitoring	
Response value, adjustable	550 A
Temperature monitoring	
Response value (fixed value)	4 kΩ
Release value (fixed value)	1.6 kΩ
PTC resistors acc. to DIN 44081	max. 6 in series
Interface for MK7	
Cable length, twisted in pairs, shielded	200 m
Cable (twisted in pairs, one end of shield connected to PE)	recommended: J-Y(St)Y min. 2x0.8
Power supply (terminals 1 and 2):	
U_{off}	DC 24 V
I _{max} (max. 4 MK7)	80 mA
Communication (terminal 3 and 4):	
Interface/protocol	RS-485/proprietary, no BMS
Terminating resistor	120 (0.25 W), internal, switchable
Test of the Electromagnetic Compatibility (EMC)	
EMC	IEC 61326-2-4
Operating temperature	-25+55 ℃



Wiring diagram IR427 + MK7

Ordering information

Supply v	oltage Us	Туре	Art. No.	
AC	DC	Турс	AI t. No.	
70264 V 42460 Hz	+	IR427-2	B 7207 5300	
-	1828 V	MK7	B 9510 0201	

¹⁾ Absolute values

Suitable system components

Type designation	Туре	Art. No.
Measuring current transformers	STW2	B 942 709
Temperature sensor (PTC)	ES0107	B 924 186

Accessories

Type designation	Art. No.
Mounting clip for screw mounting (1 piece per device)	B 9806 0008
MK-cavity-wall-box-60mm	B 95100203
Mounting frame XM420	B 990 994

ISOMETER® isoMED427P

Insulation-, load- and temperature monitoring device (insulation fault location integrated)



The ISOMETER® isoMED427P monitors the insulation resistance of unearthed AC circuits which may also contain DC components (medical "IT systems"). At the same time, the load current and temperature of the IT system transformer is monitored. In combination with EDS series insulation fault locators and the appropriate measuring current transformers, the isoMED427P is designed to set up the respective equipment for insulation fault location.

Features:

- Insulation monitoring for medical IT systems
- Adjustable response value for insulation monitoring
- Locating current injector for insulation fault location systems
- Load and temperature monitoring for IT system transformers
- Adjustable load current response value
- Temperature monitoring with PTC thermistor or bimetal switch
- Self monitoring with automatic alarm
- PE connection monitoring
- Internal/external test button
- LEDs: Power On, Alarm 1, Alarm 2
- Configurable alarm relay: N/O or N/C operation selectable
- Compact two-module enclosure (36 mm)
- BMS interface
- AMP measuring principle for monitoring AC with galvanically connected DC systems (e.g. in power supplies)

Standards:

The ISOMETER® of the isoMED427P series complies with the requirements of the device standards: IEC 60364-7-710, IEC 61557-8, AnnexA: 2007-01, IEC 61557-9 and DIN VDE 0100-710.

ıecr	inic	aı a	ata
Rated	impu	lse vo	ltage

nated impaise voitage	1 1 1 1
Supply voltage U_{S}	AC 70264 V, 4763 Hz
Insulation monitoring acc. to IEC 61557-8	
Response value R _{an}	50500 kΩ (50 kΩ)*
Relative uncertainty	±10 %
Hysteresis	25 %
Response time t_{an} at $R_F = 0.5$ x R_{an} and $C_e = 0.5$ μF	≤ 5 s
Permissible system leakage capacitance $C_{\rm e}$	5 μF
Fault location acc. to	IEC 61557-9
Test current	≤ 1 mA
Measuring circuit	
Measuring voltage $U_{\rm m}$	±12 V
Measuring current $I_{\rm m}$ (at $R_{\rm F}=0~\Omega$)	≤ 50 µA
Internal DC resistance R _i	≥ 240 kΩ
Impedance Z _i at 50 Hz	≥ 200 kΩ
Permissible extraneous DC voltage $U_{ m fg}$	≤ DC 300 V
Load current monitoring	
Response value, adjustable	550 A (7 A)*

4 kV

nesponse varae, adjustable			33011 (7.11)			
Relative uncertain	nty					±5%
Hysteresis						4 %
Nominal frequenc	y f _n					4763 Hz
Setting values loa	d current measi	urement:				
Transformer	3150 VA	4000 VA	5000 VA	6300 VA	8000 VA	10000 VA
/alarm 1∼	14 A	18 A	22 A	28 A	35 A	45 A

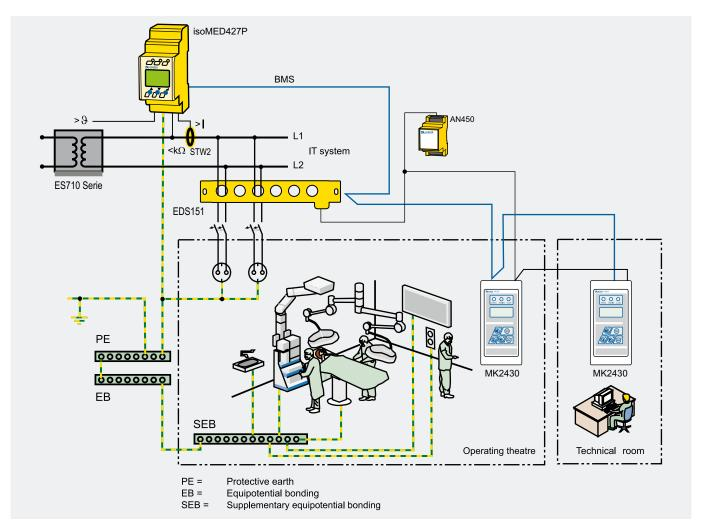
Interface

Interface/protocol	RS-485/BMS
Baud rate	9.6 kbit/s
Cable length	≤ 1200 m
Cable (twisted in pairs, one end of shield connected to PE)	recommended: J-Y(St)Y min. 2x0.8
Terminating resistor	120 (0.25 W), internal, switchable
Device address, BMS bus	290

Test of the Electromagnetic Compatibility (EMC)

EMC	IEC 61326-2-4
Operating temperature	-25…+55 ℃

()* factory setting



Accessories

 $Function\ principle\ of\ is oMED 427P$

Ordering information

Supply voltage $U_S = U_n^{1)}$	Type	Art. No.	
AC	.,,,,,	711 67 7101	
70264 V, 4763 Hz	isoMED427P-2	B 7207 5301	

 $^{^{\}mbox{\tiny 1)}}$ Absolute values of the voltage range

Type designation	Art. No.
Mounting clip for screw mounting (1 piece per device)	B 9806 0008
Mounting frame XM420	B 990 994

Suitable system components

Type designation	Туре	Page
Measuring current transformers	STW2	B 942 709
Temperature sensor (PTC)	ES0107	B 924 186

ISOMETER® IR426-D47

Insulation monitoring device for operating theatre lamps



The ISOMETER® IR426-D47 monitors the insulation resistance of IT systems (isolated power) for operating theatre lamps.

Features

- For DC/AC IT systems 0...132 V
- Response value 10...200 kΩ
- Built-in test button
- Built-in Power On and alarm LED
- Two alarm relays with changeover contacts

Standards:

The ISOMETER® IR426-D47 complies with IEC 61557-8: 2001-01 + Corrigendum 2007-05, DIN EN 61557-8 (VDE 0413-8): 2001-12, ASTM F 1669M-96 (2002). When installing the device, the safety instructions supplied with the equipment must be observed!

Ordering information

Supply voltage ¹⁾ U S		Type	Art. No.	
AC	DC	Type	AI to No.	
70300 V, 15460 Hz	70300 V	IR426-D47	B 7101 6307	

Accessories

Type designation	Art. No.
Mounting clip for screw mounting (1 piece per device)	B 9806 0008

Suitable system components

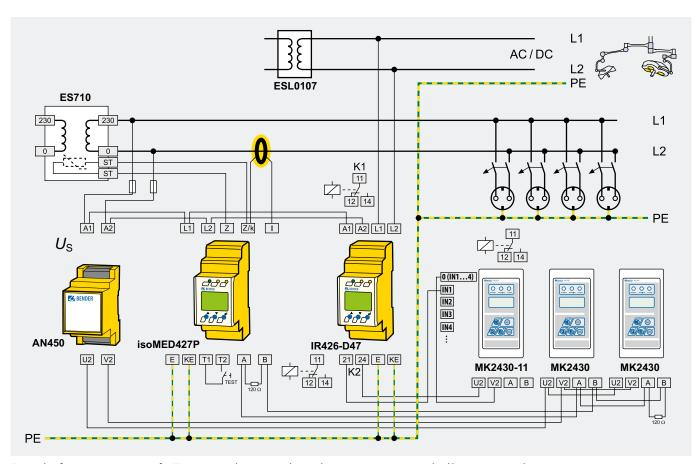
Type designation	Туре	Art. No.
Isolating transformer for operating theatre lamps	ESL0107-0	B 924 204

Technical data

Insulation coordination acc. to IEC 60664-1/IEC 60664-3

Insulation coordination acc. to IEC 60664	-1/IEC 60664-3
Rated insulation voltage	AC 250 V
Rated impulse withstand voltage/contaminat	ion level 4 kV/3
Voltage range	
Operating range of $U_{\rm n}$	AC 0132 V/DC 0132 V, 4262 Hz
Supply voltage	
Supply voltage $U_{\rm S}$	AC 70300 V, 15460 Hz/DC 70300 V
Power consumption	≤ 4 VA
Response value	
Response value R _{an1} (Alarm 1)	10200 kΩ (50 kΩ)*
Response value R _{an2} (Alarm 2)	10200 kΩ (50 kΩ)*
Relative uncertainty	± 15 %
Hysteresis	25 %
Measuring circuit	
Measuring voltage $U_{\rm m}$	± 12 V
Measuring current $I_{\rm m}$ (at $R_{\rm F}=0~\Omega$)	≤ 100 µA
Internal DC resistance R _i	≥ 120 kΩ
Impedance Z _i at 50 Hz	≥ 117 kΩ
Permissible extraneous DC voltage $U_{ m fg}$	≤ DC 132 V
Permissible system leakage capacitance C _e	≤ 20 µF
Test of the Electromagnetic Compatibilit	y (EMC)
EMC	IEC61326-2-4
Operating temperature	-25+55 ℃

()* factory setting



Example of a monitoring system for IT systems and operating the atre luminaires circuits in medical locations according to IEC 60364-7-710 and DIN VDE 0100-710

MK2007

Remote alarm indicator and test combination



The MK2007 remote alarm indicator and test combination duplicates fault, alarm and operating messages of monitoring devices in accordance with IEC 60364- 7-710: 2002-11 and DIN VDE 0100-710 (VDE 0100-710): 2012-10. The insulation resistance in $k\Omega$ (3 digits) and the percentage value of the load current (2 digits) are clearly indicated by a seven-segment display. A two-wire connection between the MK2007 remote alarm indicators and the changeover and monitoring modules allows a time and cost-saving installation.

Features:

- Clear digital display for the indication of the insulation resistance and the load current values
- Time and cost-saving installation via a two-wire connection
- Easy-to-clean lexan front foil
- Simple parallel indication through two-wire interface

Technical data:

Buttons

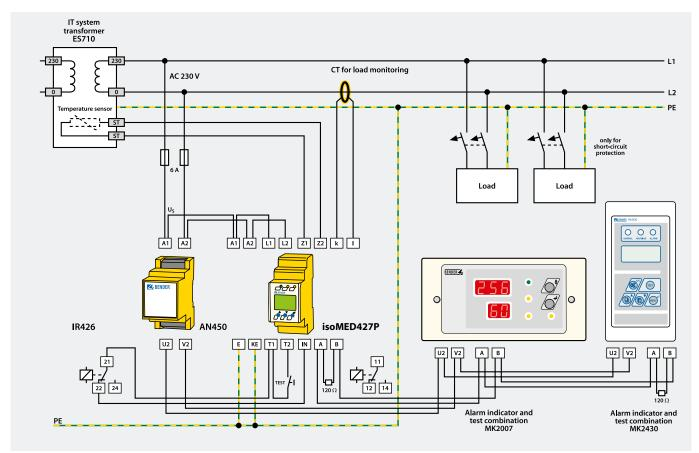
Supply voltage U_S	AC/DC 1228 V, 5060 Hz
Seven-segment display	12 mm high
Insulation resistance	3 digits
Load current	2 digits
Audible buzzer	one
Inputs/outputs:	
Serial interface	RS-485 (BMS protocol)
Wire length	≤ 1200 m
Power On and alarm LEDs to signal	operation, overload,

Tact of the	Flectromagnet	ic Compatibil	ity (EMC).

Interference emission acc.	to EN 61000-6-2
Emissions acc. to EN 55011 / CISPR11	Class B
Ambient temperature during operation	- 5+ 55 ℃

overtemperature, insulation fault

test insulation monitor, mute



 $IT\ system\ with\ insulation, load\ and\ temperature\ monitoring\ device\ is oMED427P\ as\ well\ as\ remote\ alarm\ indicator\ and\ test\ combination\ MK2007/MK2430$

Ordering details

Type designation	Туре	Art. No.
Alarm indicator and test combination (front foil with symbols)	MK2007CBM	B 923 813
Remote alarm indicator and test combination (front foil with text)	MK2007CBMT	B 923 801

Suitable system components

Type designation	Туре	Art. No.
Power supply	AN450	B 924 201

MK2430

Remote alarm indicator and test combination



The remote alarm indicator and test combination duplicates fault, alarm and operating messages of monitoring devices in accordance with IEC 60364-7-710: 2002-11 and DIN VDE 0100-710 (VDE 0100-710): 2012- 10. The LC text display provides medical staff with clear and concise information. Additional information for the technical staff can be retrieved by pressing a special button. A two-wire connection between the MK2430 remote alarm indicators and the changeover and monitoring modules allows a time and cost-saving installation.

Typical applications:

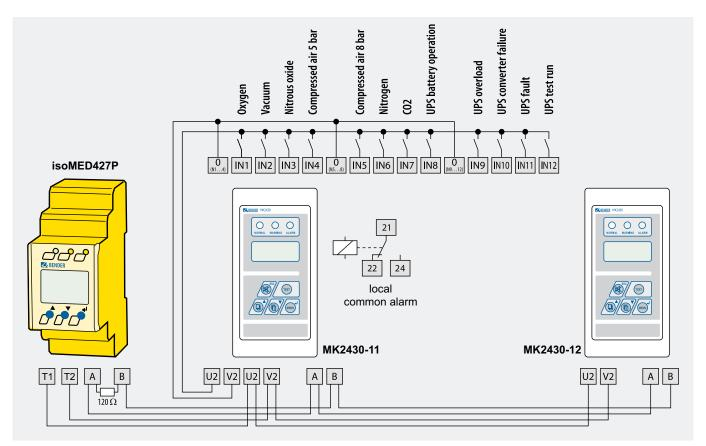
- Intensive care unit with several IT systems and EDS
- Operating theatres
- Industrial applications with EDS/RCMS

Features:

- Comprehensive information: suitable for utilisation with MEDICS (isoMED427P, 107TD47) or EDS/RCMS systems
- Programmable display of customised alarms
- Signalling of medical gases messages in compliance with the relevant standards (-11 version)
- Display of test possibilities for several IT systems with evaluation and display of results
- Display of messages from UPS systems
- Individual texts for better information
- Display of messages from EDS/RCMS systems
- Standard configuration for four IT systems with EDS
- Easy-to-clean lexan front foil
- Simple parallel indication by two-wire connection
- Available for flush-mounting, surface-mounting and cableduct mounting

Technical data:

.cciiiicai aatai	
Supply voltage U_S	AC 1828 V/4060 Hz/DC 1930 V
LC display, illuminated	4 x 20 characters
Inputs (MK2430-11 only):	
Digital inputs	12
Voltage range (high)	AC/DC 1530 V
Voltage range (low)	AC/DC 02 V
Interfaces:	
Serial interface	RS-485 (BMS protocol)
Wire length	≤ 1200 m
USB	V 2.0/V 1.1
Test of the Electromagnetic Compatibil	ity (EMC):
EMC immunity	to EN 61000-6-2
EMC emission	to EN 61000-6-3
Ambient temperature during operation	-5+55℃
Relay (MK2430-11 only):	
Switching elements	1 changeover contact
Operating principle, adjustable	N/C operation
Rated operational voltage	24 V AC/DC
Function	programmable (test, fault, device failure)
Programming software	TMK-Set V4.x optional



isoMED427P Insulation-, load- and temperature monitoring device, MK2430-12 and MK2430-11 remote alarm indicator and test combination with 12 digital inputs for the communication of additional data

Ordering information

Enclosure	Digital inputs/ relay output	Туре	Art. No.
Fluck manusting	12/1	MK2430-11	B 9510 0031
Flush-mounting	-	MK2430-12	B 9510 0032
Comfo so ma comtina	12/1	MK2430A-11	B 9510 0035
Surface mounting	-	MK2430A-12	B 9510 0036

Accessories

Type designation	Туре	Art. No.
Parameterisation software	TMK-SET	as Internet download
MK2430-mounting kit, complete		B 9510 1000

Suitable system components

Power supply	AN450	B 924 201
Type designation	Туре	Art. No.

Three phase loads monitored by LINETRAXX® CMS460-D4-2



The CMS460-D4-2 is a device for load monitoring with 3-phase insolating transformers.

It calculates the maximum of the load current of the three input channels and gives it as a % value, compared with the nominal transformer load current. The current on the three input channels is available on the BMS bus; also the load in % of the nominal transformer load current is available on channel 4. If the nominal load is reached or exceeded, then an alarm will be generated on channel 4 on the BMS bus and the relay will be activated.

The measured currents can be analyzed for harmonics.

Features:

- Three r.m.s. measuring channels for the three load currents of three phase transformers
- Calculation of the maximum load of the three measured values
- Selectable nominal transformer load current 1 A ... 32 A (63 A)
- STW2/STW3/STW4 CTs selectable
- Response ranges 1 A...32 A (63 A) (42...2000 Hz)
- Alarm on channel 4 if 100 % of transformer load current is reached or exceeded on at least one of the channels 1...3
- Adjustable time delays
- History memory with date and time stamp for 300 data records/channel
- Data logger for 300 data records/channel
- Analysis of the harmonics, THD
- Two alarm relays with one changeover contact each
- N/O or N/C operation and fault memory selectable
- Connection for external test and reset button
- Backlit graphical display (7-segment display) and alarm LFDs
- Data exchange via BMS bus
- Password protection for device setting
- RoHS compliant

Standards:

DIN VDE 0100-710 (VDE 0100-710):2012-10*, DIN VDE 0100-718 (VDE 0100-718):2005-10, ÖVE/ÖNORM E 8007:2007-12*, IEC 60364-7-710:2002-11

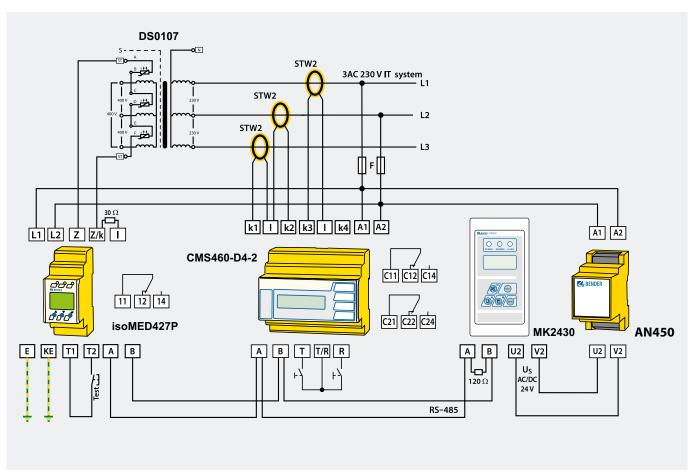
Insulation coordination acc. to IEC 60664-1/IEC 60664-3

Rated impulse voltage/pollution degree

Rated impulse voltage/pollution degree	4 KV/3
Supply voltage	see ordering information
Measuring circuit	
Number of measuring channels	3
External measuring current transformer	STW2/STW3/STW4
Measuring range	1 A110 A
Rated operating current I_{n2} (alarm)	163 A (1 A overcurrent)*
Start-up delay t (start-up) per device	099 s (3 s)*
Displays, memory	
LEDs	ON/ALARM
LC display	backlit graphical display
History memory	300 data records
Data logger	300 data records per measuring channel
Language	D, GB, F (GB)*
Inputs/outputs	
Test/reset button	internal/external
Interface	
Interface/protocol	RS-485/BMS
Baud rate	9.6 kbit/s
Cable length	≤ 1200 m
Cable (twisted in pairs, one end of shield connected to PE)	recommended: J-Y(St)Y min. 2x0.8
Terminating resistor	120 Ω (0.25 W) connectable via DIP switch
Device address, BMS bus	190 (2)*
Switching elements	
Number	2 x 1 changeover contact
Environment/EMC	
EMC	IEC 61326-1
Operating temperature	0+55 ℃

4 kV/3

()* factory setting



Wiring diagram isoMED427P/CMS460-D4-2

Ordering details

Supply voltage U₅	Туре	Art. No.
100240 V	CMS460-D4-2	B 9405 3030

Suitable system components

Type designation	Туре	Art. No.
Current transformer	STW2	B 942 709
Current transformer	STW3	B 980 21000
Current transformer	STW4	B 980 21001
Temperature sensor	ES0107	B 924 186
Power supply	AN450	B 924 201

Alarm and control panels



TCP-series - Touch Control Panel



TM-series



FM-series w/digital timer and clock

Features:

- High quality images with excellent contrast, high resolution and a wide optional viewing angle.
- Clear menu structure with self-explanatory images and screen elements.
- Standard texts and optional individually programmed in your language.
- Free programmable texts
- Supplementary information for medical and technical personnel.
- Easy-to-use, touch-sensitive control system for medical technology and other applications.
- Extremely straightforward user guidance for intuitive operation.
- Automatic plug 'n play software update
- Possibility of graphical integration of building floor plans or photo-quality status displays.

Features:

- Large, backlit text display indicates userprogrammable alarm text messages and additional information.
- Character height 8mm, 8 lines, 20 characters each.
- Standard texts for messages in 20 languages.
- 1000 free programmable texts
- Three LEDs provide normal (green), warning (yellow), and alarm (red) indication.
- 5-way indicator push button modules can be programmed.
- Multiple TM control panels may be connected in parallel to the external or internal Bender BMS bus system.
- Programmable relay outputs, digital inputs and output options provide ease of connection to other systems.
- The alarm/warning/status text messages may be programmed via USB interface and PC software.

Features:

- Small, backlit text display indicates userprogrammable alarm text messages.
- Character height 5mm, four text lines with 20 characters each.
- Standard texts for messages in 20 languages.
- 200 free programmable texts
- Three LEDs provide normal (green), warning (yellow), and alarm (red) indication.
- 5-way indicator push button modules with volt-free contacts.
- Internal bus communication
- Relay outputs, digital inputs and output options provide ease of connection to other systems.
- The alarm/warning/status text messages may be programmed via USB interface and PC software.

Common to all panels

- Flush mounted with bezel frame and surface mounted enclosures.
- Individual enclosure dimensions.
- Screwless mounting front plate.
- Closed foil surface allowing easy integration of third-party systems, for example, operating theatre table controls, medical gases, intercom systems, and many more.
- Panel front with unique life-long antibacterial foil surface.

- Alarm/warning messages are automatically stored with date and time stamp.
- Visual alarm, audible alarm can be muted.
- Easy retrofitting and expansion, with minimal service interruptions and system down time.
- Clearly labelled safety-related functions.

Alarm indicator and operator panels

Surgeon control panels

Variety of applications

- Healthcare facilities
- Industrial, residential and functional buildings

Alarm indicator and operator panels

- Text display
- Membrane surface, anti bacterial

Surgeon control panels

- Multifunctional
- Timer, clock
- X-Ray
- PACs





TM-series w/digital timer, analogue clock and medical gases alarm panel



SCP-TCP with 22" touch control, analogue clock, digital timer



TCP, 15" touch control screen, digital clock and timer, intercom, additional control push buttons



Two 22" PACS screens with keyboard



42" PACS screen

ATICS® transfer switching and monitoring devices



Transfer switching devices, 2 pole



Automatic switching device for safety power supplies, 4 pole

ATICS®, the safest and most compact all-in-one automatic transfer switching device in the world for safety-relevant areas and medical locations.

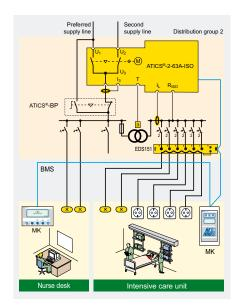
Power supplies for sensitive equipment must function safely and reliably even under fault conditions. The ATICS® switching devices provide all functions for changeover between two independent power supplies. ATICS® has been developed consistently according to the Functional Safety standards (SIL 2) guarantee highest reliability. The switching device is perfectly suitable for the power supply in safety-relevant areas, e.g.

- Group 2 medical locations according to IEC 60364-7-710 and DIN VDE 0100-710 (VDE 0100-710):2012-10
- Emergency power supplies
- Heating, air conditioning, ventilation, cooling
- EDP, computer centres
- Fire extinguishing and sprinkler systems

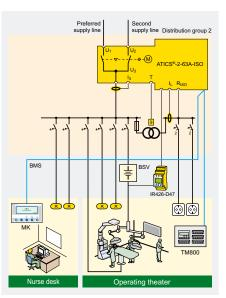
IEC 60364-7-710.536.101 requires a "safe separation" between systems as defined in IEC 60364-5-536.2.2.4, which does not allow semiconductor devices to be used as isolating devices.

Convincing advantages:

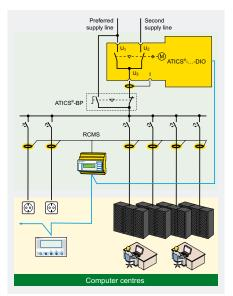
- All-in-one: Integration of switch disconnector and control
- Functional safety SIL 2
- Safe operation
- Switch disconnector contacts of robust design
- Mechanical locking
- Manual operation directly on the device
- Certification by TÜV SÜD
- Perfectly suitable for space-saving installation/retrofitting
- Convenient installation and commissioning
- Excellent communication and parameterisation options
- Plug connectors and optional bypass switch
- Uninterrupted maintenance
- Safe separation



Changeover for intensive care units with integrated insulation fault location system (EDS) and bypass-switch



Changeover for operating theatres with operating theatre lights ISOMETER®



Changeover for safety-relevant environments with additional RCMS residual current monitoring system

Ordering information

Designation	Rated operational current <i>I</i> e	Scope of delivery	Туре	Art. No.
2-pole switching and monitoring device	AC 63 A	1 x STW2, 1 x STW3, bridge, terminal cover, auxiliary contacts	ATICS-2-63A-ISO	B 9205 7202
	AC 80 A	1 x STW2, 1 x STW3, bridge, terminal cover, auxiliary contacts	ATICS-2-80A-ISO	B 9205 7203
2-pole switching device	AC 63 A	1 x STW3, bridge, connectors, terminal cover	ATICS-2-63A-DIO	B 9205 7212
	AC 80 A	1 x STW3, bridge, connectors, terminal cover	ATICS-2-80A-DIO	B 9205 7213
4-pole switching device	AC 80 A	3 x STW3, bridge, connectors, terminal cover	ATICS-4-80A-DIO	B 9205 7222
	AC 125 A	3 x STW4, bridge, connectors, terminal cover	ATICS-4-125A-DIO	B 9205 7223
	AC 160 A	3 x STW4, bridge, terminal cover	ATICS-4-160A-DIO	B 9205 7224
Bypass switch set	AC 63 A	Bridge, terminal cover, auxiliary contacts, LEDs green/red	ATICS-BP-3-63A-SET	B 9205 7252
	AC 80 A	Bridge, terminal cover, auxiliary contacts, LEDs green/red	ATICS-BP-3-80A-SET	B 9205 7253

IT System Distribution Boards for Operating Theatre and Intensive Care



S-IPS-F/EDS with ATICS® Automatic changeover and monitoring device

IT System Distribution Boards S-IPS-F series

Distribution boards are equipped with an isolating transformer as well as with a changeover and monitoring module including all necessary monitoring components as to IEC 60364-7-710 and DIN VDE 100-710 for IT systems:

- Changeover device and voltage monitoring
- Insulation monitoring
- Load and temperature monitoring

The secondary side of the isolating transformer is equipped with at least 6 two-pole circuit breakers. Group 2 sockets are being connected to these. In order to reduce or avoid noise disturbance by air circulating fans, waste heat is conducted by free convection.

Device features

- Components
 - Automatic transfer switching device ATICS® including monitoring of i.e.:
 - Voltage of incoming supply
 - · Output voltage
 - Correct operating times
 - Changeover times
 - Insulation resistance
 - Load current
 - Transformer temperature
 - At least 6 two-pole MCBs
 - Isolating transformer (3150 VA – 10000 VA)
- Variable changeover time t ≤ 0.5...15 s
- Exchange of information by means of bus technology
- Connection facility for remote alarm indicator and operator panels TM800/ MK800/MK2430/TCP
- Sheet steel housing
- Designed in accordance with the requirements of applicable standards
- Voluntary certification of changeover device by the independent German technical service, testing and inspection organisation (TÜV)

IT System Distribution Boards S-IPS-F/EDS series

Distribution boards are equipped with an isolating transformer as well as with a changeover and monitoring module including all necessary monitoring components as to IEC 60364-7-710 and DIN VDE 100-710 for IT systems:

- Changeover device and voltage monitoring
- Insulation monitoring
- Load and temperature monitoring
- Insulation fault locator
- Bypass Switch

The secondary side of the isolating transformer is equipped with at least 6 two-pole circuit breakers. Group 2 sockets are being connected to these.

In order to reduce or avoid noise disturbance by air circulating fans, waste heat is conducted by free convection.

Device features:

- Components
 - Automatic transfer switching device ATICS® including monitoring of i.e.:
 - · Voltage of incoming supply
 - Output voltage
 - · Correct operating times
 - Changeover times
 - Insulation resistance
 - Load current
 - Transformer temperature
 - At least 6 two-pole MCBs
 - Insulation fault monitoring device (EDS)
 - · Bypass switch
 - Isolating transformer (3150 VA – 10000 VA)
- Variable changeover time $t \le 0.5 \dots 15s$
- Exchange of information by means of bus technology
- Connection facility for remote alarm and operator panels TM800/MK800/ MK2430/TCP
- Sheet steel housing
- Designed in accordance with the requirements of applicable standards
- Voluntary certification of changeover device by the independent German technical service, testing and inspection organisation (TÜV)

EDS 151

Insulation fault location system



The insulation fault locator EDS151 in conjunction with the ISOMETER® isoMED427P or the locating current injector PGH, are designed for insulation fault location in unearthed power supplies (IT systems). The locating current pulse generated by the ISOMETER® isoMED427P or the locating current injector PGH are detected using the integrated measuring current transformers and evaluated by insulation fault locators. The integration of six measuring current transformers in an EDS151 permits all current-carrying conductors of an outgoing line to be routed through. The response time for an alarm message inclusively indication on the respective display device is max. 8 s (e.g. MK2430/MK800).

A total of 88 EDS151 devices can be connected via an RS-485 interface (BMS protocol). Hence, up to 528 circuits can be monitored. Activities on the BMS bus are indicated by an alarm LED.

Device features

- Insulation fault location in AC, AC/DC and DC IT systems
- 6 measuring channels with measuring current transformer per EDS151
- Up to 528 measuring channels can be combined by the BMS bus in the IT system being monitored: 88 x 6 measuring channels
- Response sensitivity EDS151: 0.5 mA
- A response time of up to 8 s in the AC system acc. to IEC 61557-9
- RS-485 interface with BMS protocol
- BMS address range 3...90
- Cyclical self test

Standards

The ISOSCAN® EDS151 complies with the requirements of the device standards: IEC 61557-9.

Ordering details

Supply v	oltage <i>U</i> s	Type	Art. No.	
AC	DC	1,700		
1724 V, 5060 Hz	1428 V	EDS151	B 9108 0101	

Suitable system components

Power supply unit	AN450	B 924 201
Type designation	Туре	Art. No.

EDS461 – Insulation fault location system

Basically, every EDS461 system consists of the following components: the PGH test device, the MK2430 control and indicating device, and one or several EDS461-L-2 insulation fault locators with the accompanying measuring current transformers. Information exchange between the EDS461-L-2 insulation fault locators and the remote alarm indicator and test combination MK2430 takes place via a two wire connection.





EDS461-L:

Together with the measuring current transformer the EDS461-L is used to evaluate locating current signals generated by the PGH.

The device subsequently evaluates the signals from all connected measuring current transformers. If the fault current detected by a measuring current transformer exceeds the response value, the respective alarm LED of the LED line and the alarm LED on the EDS461-L lights up and the alarm relay switches.

Up to 12 measuring current transformer can be connected to each EDS461-L.

All settings within the EDS system are carried out via the bus at the remote alarm indicator and test combination MK2430, TM control panel or COM465IP.

W10/8000:

The measuring current transformer W10/8000 (internal diameter 10 mm) is a highly sensitive current sensor and converts even very small locating currents into evaluable signals. Connection to the EDS461 is carried out via two connecting leads.

W10/8000-6:

W10/8000-6 contains 6 W10/8000 on a plastic strip for monitoring closely to clipped-on DIN rail circuit breakers.

Standards:

The EDS461 system fulfills the requirements of IEC 61557-9: 1999-09: Electrical safety in low voltage distribution systems up to AC 1000 V and DC 1500 V – Equipment for testing, measuring or monitoring of protective measures – Part 9: Equipment for insulation fault location in IT systems.

Ordering details

Supply voltage U S		Туре	Art. No.	
AC/DC	AC	1,750	ALC. NO.	
-	1672 V, 42460 Hz	EDS461-L-1	B 9108 0007	
70276 V	42460 Hz	EDS461-L-2	B 9108 0008	
-	-	W10/8000	B 911 759	
-	_	W10/8000-6	B 911 900	

Power supply units



AN450

The power supply unit AN450 is designed to supply Bender devices with a supply voltage of AC 20 V and a total power consumption of maximum 9 VA.

A maximum of 3 alarm indicator and test combinations MK2430/ MK800 or 6 EDS151 insulation fault locators can be supplied, for example.

Standards:

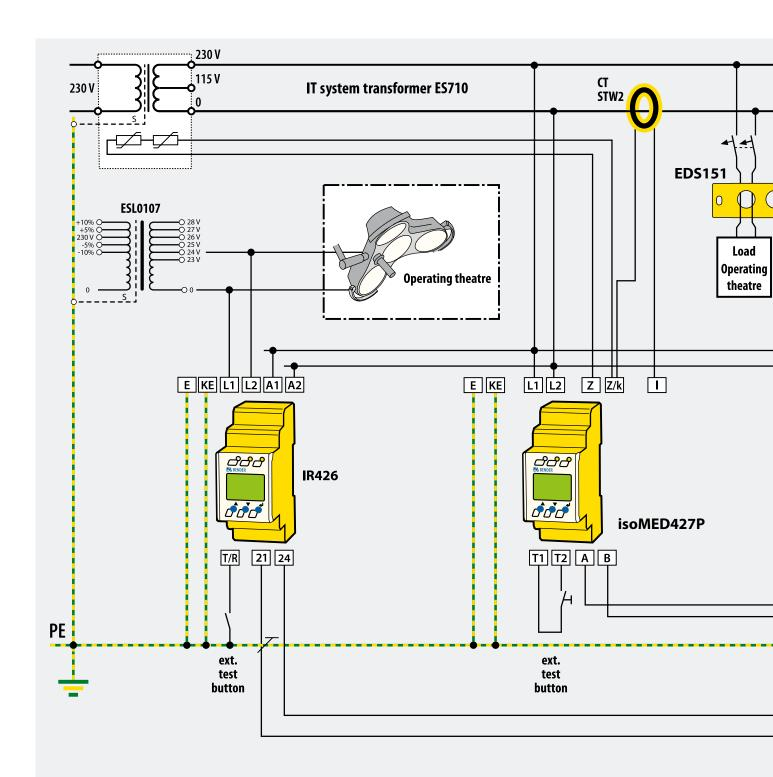
The AN450 series complies with the requirements of the device standards:

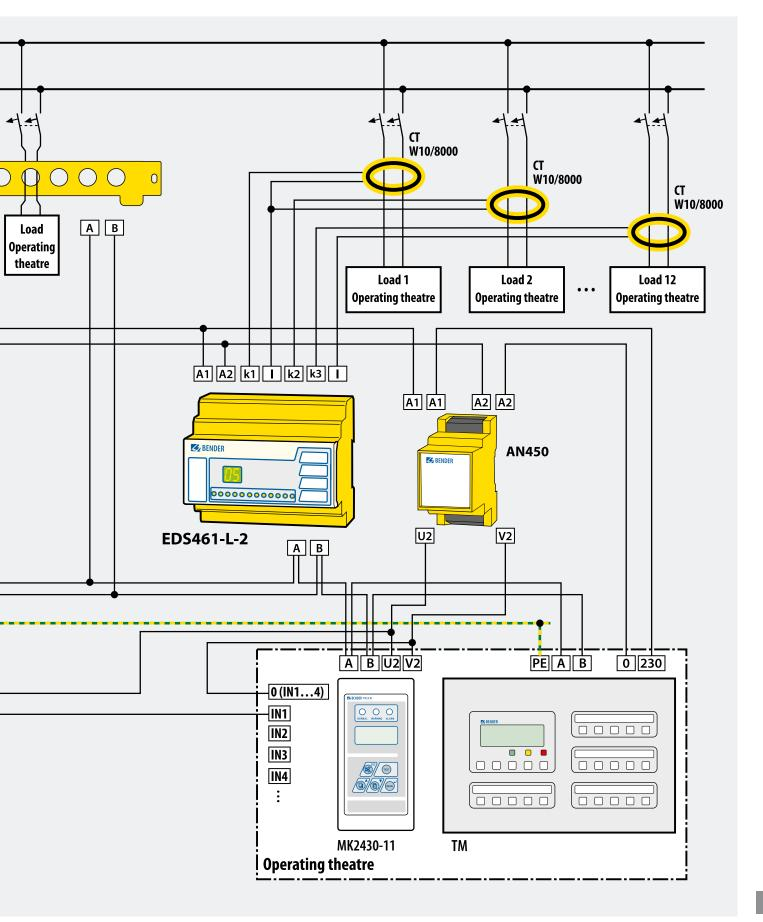
DIN EN 61558-1 (VDE 0570-1) and IEC 61558-1.

Ordering details

Output	voltage	Tuna	Art. No.	
DC	AC	Туре	Art. No.	
-	20 V, 5060 Hz	AN450	B 924 201	

Wiring diagram – Insulation fault location system





ES710 -

Single-phase isolating transformer



Isolating transformers of the ES710 series for the power supply of single-phase IT systems in accordance with IEC 60364-7-710: 2002-11 and DIN VDE 0100-710 (VDE 0100-710): 2012-10. A static screen is installed between the primary and secondary windings, which is connected to an isolated terminal. The mounting angles are isolated from the transformer core.

Features

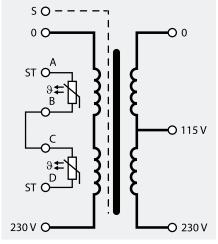
- The single-phase isolating transformers meet the requirements of the following standards: IEC 60364-7-710: 2002-11, DIN VDE 0100-710: 2012-10, IEC 61558-1: 1997, DIN EN 61558-1 (VDE 0570-1): 1998, IEC 61558-2-15: 1999, DIN EN 61558-2-15 (VDE 0570-2-15): 2001.
- Rated power 3.15...10 kVA
- Built-in temperature sensors
- Low noise level < 35 dB (A)
- High overload capability
- VDE ENEC mark







Type series



Wiring diagram ES710

Technical data:

Primary voltage	AC 230 V
Secondary voltage	AC 230 V
Frequency	5060 Hz
Operating mode	continuous operation
Insulation class	В
Max. ambient temperatu	ire 40 °C
Protection class	IP 00
Connections	separate terminal block
Protection class	Class
PTC resistor	1 resistor per transformer winding

Dimensions, weight, ordering details

Nominal power			Mea	sures in	mm		Total	Туре	Art. No.	
kVA	A	В	C	D	E	F	G	weight kg	71	
3.15	240	230	325	200	200	160	11	49	ES710/3150	B 924 211
4	280	220	370	240	190	150	11	59	ES710/4000	B 924 212
5	280	230	370	240	200	160	11	61	ES710/5000	B 924 213
6.3	280	245	370	240	215	175	11	65	ES710/6300	B 924 214
8	280	260	370	240	230	190	11	74	ES710/8000	B 924 215
10	320	280	420	270	233	193	13	85	ES710/10000	B 924 216

Enclosures for transformers

			Measur	res in m	m			Total	Type ArtNo		
Α	В	C	D	E	F	G	Н	weight kg			
430	380	500	385	420	450	ø 37.5	ø 20.5	16	ESDS0107-1	B 924 673	

DS0107 -

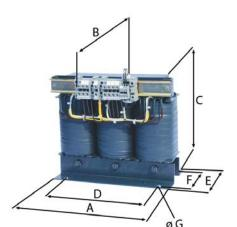
Three-phase isolating transformer

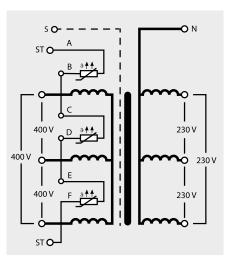


Isolating transformers of the DS0107 series for the power supply of three-phase IT systems in accordance with IEC 60364-7-710: 2002-11. A static screen is installed between the primary and secondary windings, which is connected to an isolated terminal. The mounting angles are isolated from the transformer core.

Features:

- The three-phase isolating transformers meet the requirements of the following standards: IEC 60364-7-710: 2002-11, IEC 61558-1: 1997, DIN EN 61558-1 (VDE 0570-1): 1998, IEC 61558-2-15: 1999, DIN EN 61558-2-15 (VDE 0570-2-15): 2001.
- Rated power 3.15...10 kVA
- Built-in temperature sensors





Technical data:

Primary voltage	3AC 400 V
Secondary voltage	3NAC 230/127 V
Frequency	5060 Hz
Operating mode	continuous operation
Insulation class	В
Max. ambient temperat	ure 40 °C
Protection class	IP 00
Connections	separate terminal block
Protection class	Class I
PTC resistor	1 resistor per transformer winding

Wiring diagram DS0107

Dimensions, weight, ordering details

Nominal power			Mea	sures in	mm	Total weight kg	Туре	ArtNo.		
kVA	A	В	C	D	E	F	G	weight kg	,	
3.15	360	210	325	310	170	135	11	63	DS0107/3150	B 924 106
4	360	225	325	310	185	150	11	70	DS0107/4000	B 924 121
5	360	240	325	310	200	165	11	77	DS0107/5000	B 924 112
6.3	420	230	370	370	200	160	11	97	DS0107/6300	B 924 107
8	420	245	370	370	215	175	11	107	DS0107/8000	B 924 628
10	420	260	370	370	230	190	11	130	DS0107/10000	B 924 672

Enclosures for transformers

	Measures in mm							Total	Туре	ArtNo.
A	В	C	D	E	F	G	Н	weight kg	/ 1	
430	380	500	385	420	450	ø 37.5	ø 20.5	16	ESDS0107-1	B 924 673 ¹⁾
600	420	490	555	460	490	ø 50.5	ø 20.5	23	ESDS0107-2	B 924 674 ²⁾

 $^{^{1)}}$ for DS0107/3150...DS0107/5000 - $^{2)}$ for DS0107/6300...DS0107/10000

LINETRAXX® Power Quality and Energy Measurement

For transparency in electrical installations





Monitoring of the power quality and collection of relevant data for energy management systems.

The digital universal measuring devices PEM are suited for recording and displaying electrical parameters of electricity networks. The scope of measurements ranges from currents and voltages through energy consumption and performance to total harmonic distortion for voltage quality assessment.

Condition Monitor

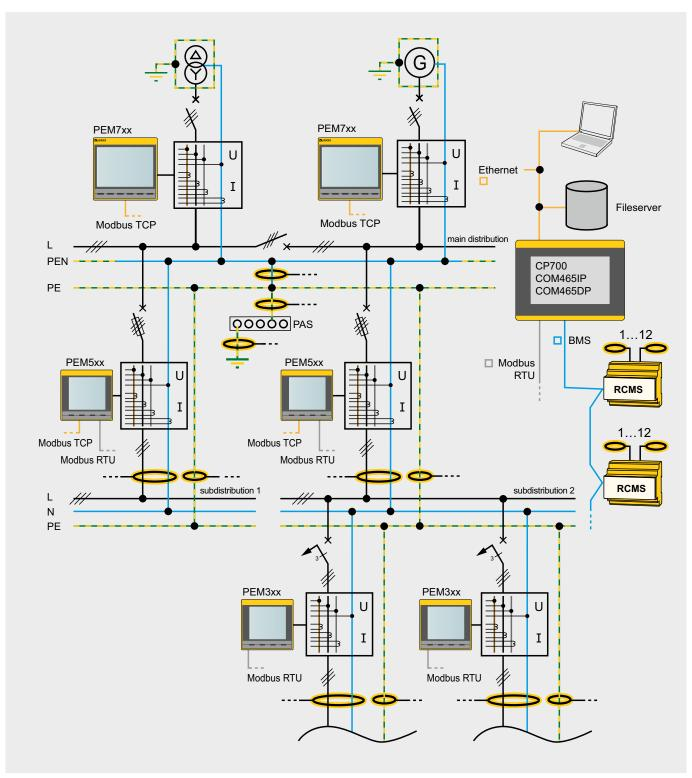
Supply voltage/ frequency range <i>U</i> _S	Power consumption	Туре	Art. No.
DC 24 V/ \pm 25 %	typ. 11 W/max. 26 W	CP700	B 9506 1030

Convincing benefits:

The collection and evaluation of the measurement parameters is carried out by the Condition Monitor COMTRAXX® CP700.

- A platform for unified operation and parameterisation of a wide variety of devices.
- Intuitive use
- Interactive help systems instead of operating manuals.
- Automatic adaptation to your installation.
- Guided support in fault analysis and for immunisation.
- User-defined filtering of the relevant information.

Digital inputs/outputs	Nominal system voltage	Interface		Current input	Туре	Art. No.	
		Modbus RTU	Modbus TCP		-,,,-		
	3(N)AC 230/400 V			5 A	PEM330	B 9310 0330	
_	3(N)AC 230/400 V	_	_	1 A	PEM330-251	B 9310 0331	
2/2	3(N)AC 230/400 V			5 A	PEM333	B 9310 0333	
Z/Z	3(N)AC 230/400 V	-	_	1 A	PEM333-251	B 9310 0334	
2 nulse outnuts (I/Mb/Ia/arb)	2/N\AC 220/400 V			5 A	PEM333-255P	B 9310 0335	
2 pulse outputs (kWh/kvarh)	3(N)AC 230/400 V	-	_	1 A	PEM333-251P	B 9310 0336	
	3(N)AC 230/400 V		-	5 A	PEM533	B 9310 0533	
6/2				1 A	PEM533-251	B 9310 0534	
0/2	3(N)AC 400/690 V		-	5 A	PEM533-455	B 9310 0535	
				1 A	PEM533-451	B 9310 0536	
	3(N)AC 230/400 V	-	-	5 A	PEM555	B 9310 0555	
6/3	3(N)AC 230/400 V			1 A	PEM555-251	B 9310 0556	
0/3	3(N)AC 400/690 V			5 A	PEM555-455	B 9310 0557	
	3(N)AC 400/090 V	_		1 A	PEM555-451	B 9310 0558	
	2/N\AC 220/400 V			5 A	PEM575	B 9310 0575	
6/3	3(N)AC 230/400 V	-	_	1 A	PEM575-251	B 9310 0576	
U/3	2/N\AC 400/600\/	-		5 A	PEM575-455	B 9310 0577	
	3(N)AC 400/690 V	-		1 A	PEM575-451	B 9310 0578	
8/3	3(N)AC 100690 V			1/5 A	PEM735	B 9310 0735	



Application diagram LINETRAXX®

Communication solutions



The COM465IP is a Condition Monitor with gateway that converts data from the Bender system into the Modbus TCP protocol. The integrated web interface gives a perfect overview of the data from Bender systems on any personal computer, tablet or smartphone. Additional software installation is not required.

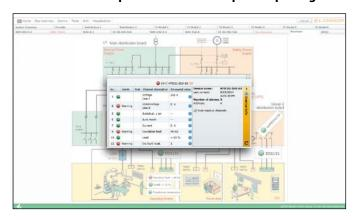
Features

- Condition Monitor for Bender systems
- Integrated modular gateway between Bender systems and TCP/IP enables remote access via LAN, WAN or the Internet
- Range of functions adjustable through function modules
- Ethernet (10/100 Mbit/s) for remote access via LAN, WAN or the Internet
- Support of devices connected to the internal or external BMS bus via BCOM, Modbus RTU or Modbus TCP

Your advantages

- Bidirectional Modbus TCP gateway
- Fast, simple parameter setting of all devices in the Bender system using a web browser
- Assignment of system-specific text codes for devices and measurement points
- E-mail notifications for alarms and system faults to different user groups
- Device failure monitoring
- Report function stores measured values and settings. Saved settings can be used for parameterisation of other devices.
 This means comparing previous and current settings is very simple and clear
- Fast, clear visualisation without requiring special programming skills to set it up. For example, measurements or alarms can be arranged and displayed on a building plan. Links along with the alarm status of the devices contained therein can be inserted into the different views

Visualisation example COM465IP and optional package D



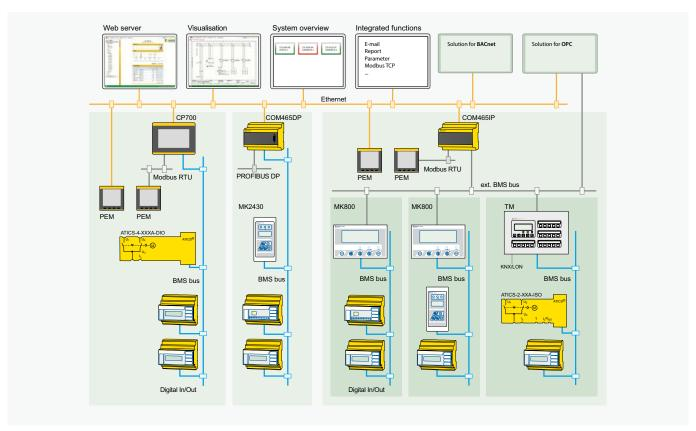
Web overview











Communication possibilities with Bender systems and devices

Ordering information

Supply voltage/fi	Supply voltage/frequency range U _S		Application	Туре	Art. no.
AC/DC	DC				
24240 V, 5060 Hz	-	\leq 6.5 VA/ \leq 4 W	Condition Monitor with integrated gateway:	COM465IP-230V	B95061065
-	24 V	≤ 3 W	Bender system/Ethernet	COM465IP-24V	B95061066
24240 V, 5060 Hz	-	\leq 6.5 VA/ \leq 4 W	Condition Monitor with integrated gateway:	COM465DP-230V	B95061060
-	24 V	≤ 3 W	Bender system / PROFIBUS DP / Ethernet	COM465DP-24V	B95061061

Optional package

Application	Function module (software licence)	Art. no.
Individual text messages for all devices/channels, device failure monitoring, e-mail in the event of an alarm	Function module A	B 7506 1011
Modbus TCP server for max. 98 * 139 BMS nodes as well as BCOM and universal measuring devices, SNMP server	Function module B	B 7506 1012
Parameter setting of BMS devices as well as BCOM and universal measuring devices	Function module C	B 7506 1013
Visualisation of Bender systems, system visualisation	Function module D	B 7506 1014
Virtual devices	Function module E	B 7506 1015
Integration of third-party devices	Function module F	B 7506 1016

Some references for hospital equipment (Europe)

Country	City	Name	Country	City	Name
Austria	Bregenz	Landeskrankenhaus Bregenz	Estonia	Kohtla-Järve	lda-Viru Keskhaigla
	Eisenstadt	Krankenhaus Barmherzige Brüder Eisenstadt		Tallinn	Põhja-Eesti Regionaalhaigla
	Graz	LKH-Universitätsklinikum Graz		Tullilli	lda-Tallinna Keskhaigla
	Innsbruck	Universitätsklinikum Innsbruck		Tartu	Tartu Ülikooli Kliinikum
	Klagenfurt	Landeskrankenhaus Klagenfurt	Germany	Berlin	Charite — Virchow Klinikum Berlin
	Linz	Allgemeines Krankenhaus der Stadt Linz	dermany	München	Uniklinikum München-Groshadern
		Unfallkrankenhaus Linz		Hamburg	Unfallkrankenhaus Eppendorf-Hamburg
		Landes-Frauen- und Kinderklinik		Dresden	Universitatsklinikum Dresden
		Landes-Nervenklinik Wagner Jauregg		Hannover	Medizinische Hochschule Hannover
		Allgemein öffentliches Krankenhaus		Magdeburg	Uniklinikum Magdeburg
		Elisabethinen Linz		Würzburg	Klinikum Würzburg
	Salzburg	Universitätsklinikum Salzburg	Lithuania	Joniskis	Joniskis Hospital
	Spittal/Drau	A.ö.Krankenhaus Spittal/Drau	Lititudilla	Klaipeda	Republic Hospital Klaipeda
	St. Pölten	Landesklinikum St. Pölten		Siauliai	Siauliai Surgery Centre
	Wien	Allgemeines Krankenhaus der Stadt Wien		Vilnius	Children's Hospital of Santariskiu Klinikos
	men	Krankenhaus Göttlicher Heiland	Namurau	Dannan	Helse Bergen HF Haukeland
		Unfallkrankenhaus Meidling	Norway	Bergen	Universitetssykehus
		Sozialmedizinisches Zentrum Ost —		Bødø	Nordlandssykehuset HF
		Donauspital		Drammen	Vestre Viken HF Sykehuset Buskerud
	Wr. Neustadt	Landesklinikum Wr. Neustadt		Kristiansand	Sørlandets Sykehus HF Kristiansand
Belorussia	Gomel	Cardiological Center		Oslo	Oslo Universitetssykehus HF, Rikshospitalet
	Minsk	Clinical City Hospital No. 10		0310	Oslo Universitetssykehus HF,
		Republican Hospital			Radiumhospitalet
		Transplantology Center of the Belorussian			Oslo Universitetssykehus HF, Ullevål
		Public Health Ministry			Oslo Universitetssykehus HF, Aker
Croatia	Split	Medical Centre			Akershus Universitetssykehus HF
	Zagreb	Medical Centre		Stavanger	Helse Stavanger HF
	Karlovac	General Hospital		Tønsberg	Sykehuset Vestfold HF
	Virovitica	General Hospital		Trondheim	St Olavs Hospital HF
	Osijek	General Hospital	Poland	Białystok	Uniwersytecki Szpital Kliniczny
	Zagreb	Children's Hospital		Bydgoszcz	Szpital Wojskowy
Czech Republic	Brno	Faculty Hospital Brno Bohunice		Gdańsk	Centrum Medycyny Inwazyjnej UMG
		St. Anne´s university hospital Brno		Jarocin	Szpital Powiatowy
	Hradec Králové	Faculty Hospital Hradec Králové		Lublin	SPSK nr 4
	Jihlava	Hospital Jihlava		Szczecin-Zdunowo	Szpital Specjalistyczny
	Karlovy Vary	Hospital Karlovy Vary		Warszawa	Szpital im. Św. Rodziny
	Nový Jičín	Hospital Nový Jičín			Szpital Praski
	Prag	FN Motol University Hospital			Instytut Gruźlicy i Chorób Płuc
					Wojskowy Instytut Medyczny
				Zabrze	Śląskie Centrum Chorób Serca
				Żary	105. Szpital Wojskowy
			Russia	Krasnodar	Prof. Ochapovski Regional Clinical Hospital No. 1
				Moskow	Russian Children's Clinical Hospital Center for Sport and Ballet Traumatology and Rehabilitation
					Clinical City Hospital No. 12 Bakulev Scientific Center for Cardio-vascular Surgery
	A CONTRACTOR OF THE PARTY OF TH				Pirogov National Medicosurgical Center Clinical City Hospital No. 81
				StPetersburg	Regional Clinical Hospital Onkology Hospital, Pesotchni Settlement
		Motol Hospital			

Country	City	Name
Slovak Republic	Bánská Bystrica	Faculty Hospital with policlinic F.D. Roosevelta
	Dunajská Streda	Hospital Dunajská Streda
	Prešov	Faculty hospital Prešov
	Ružomberok	Hospital Ružomberok
	Žilina	Hospital with policlinic Žilina
Slovenia	Ljubljana	University Medical Centre Institute of Oncology
		Children's Hospital
	Maribor	University Medical Centre
	Celje	General Hospital
	Slovenj Gradec	General Hospital
	Jesenice	General Hospital
	Murska sobota	General Hospital
	Brežice	General Hospital
Sweden	Karlstad	Centralsjukhuset
Sweden		TMC — Linköping Universitetet
	Linköping Göteborg	BIOC Bild och interventionscentrum
	doteboly	Angereds närsjuhus
	Örebro	USÖ – Universitetssjukhuset i Örebro
	Olebio	Örebro Sjukhus
	Jönköping	Länssjukhuset Ryhov
	Lindesberg	Lindesbergs lasarett
	Sundsvall	Sundsvalls Sjukhus. Operation
	Norrköping	Vrinnevisjukhuset
Switzerland	Basel	<u> </u>
SWILZEITATIU		Universitätsspital Basel
	Luzern	Luzerner Kantonsspital Hirslanden Klinik St. Anna
	Bern	
	Grabs	Inselspital Bern Spital Grabs
	Männedorf	Spital Männedorf
	Winterthur	Kantonsspital Winterthur
	Zürich	Universitätsspital Zürich
UK	London	Royal Free Hospital
	Newcastle	Newcastle Royal Infirmary
	Edinburgh	Royal Infirmary of Edinburgh
	Birmingham	Birmingham PFI Hospital
		Good Hope Hospital
	Liverpool	Alder Hey Hospital
	D	Liverpool Heart & Chest Hospital
	Barrow-in-Furness	Furness General Hospital
	Manchester	Manchester Royal Infirmary
	Brighton	Royal Sussex County Hospital

Some references for hospital equipment (South and North America)

Country	City	Name
Argentina	Buenos Aires	Hospital Britanico Sanatorio Mater Dei Hospital Aleman
Brazil	Altamira	Hospital Geral De Altamira
	Belo Horizonte	Santa Casa De Misericordia De Belo Horizonte
	Brasilia	Hospital Daher Lago Sul
	Campo Grande	Hospital Regional Do Mato Grosso Do Sul
	Juazeiro Do Norte	Hospital Regional Do Cariri
	Manaus	Hospital Nilton Lins
	Recife	Hospital Geral Jayme Da Fonte
	Rio De Janeiro	Hospital Das Americas
		Hospital Quinta D'or
	Salvador	Hospital Aliança
	São Luiz	Hospital Dr Carlos Macieira
	São Paulo	Hospital Sirio Libanes
		Hospital Israelita Albert Einstein
	Teresina	Hospital Universitario Do Piaui
	Vitoria	Hospital Dorio Silva



Canada		Toronto, ON		Sick Kids Hospital*
				St. Michaels Hospital*
		Edmonton, AB		Grey Nuns Hospital*
		Vancouver, BC		Vancouver General Hospital*
		Oakville, ON		Oakville General Hospital*
		Kingston, ON		Hotel Dieu Hospital*
		Fort McMurray, AB		Northern Lights Health Ctr.*
	Þ	Montréal, QC	Þ	Hopital du Sacre Coeur de Montréal*
Colombia	\triangleright	Bogotá	Þ	Clínica Fundación Santa Fe*
				Clínica La Colina Bogotá*
		Ibagué	>	Clínica Los Nogales Ibagué*
Costa Rica	▶	San Jose	Þ	Hospital San Juan de Dios*
	Þ	Siquirres	Þ	CENTRO DE ATENCION INTEGRAL DE SALUD DE SIQUIRRES*
Dominican Republic	Þ	Santo Domingo	Þ	CEDIMAT PROJECT*
Ecuador	Þ	Guayaquil	\triangleright	Omni Hospital, Guayaquil*
		Loja		Hospital Catacocha*
	Þ	Quito	Þ	Hospital de Los Valles*
El Salvador		San Salvador	Ь	HOSPITAL MATERNIDAD*

Country	City	Name
Guatemala	Guatemala City	Hospital de Villanueva*
	Chimaltengano	HOSPITAL CHIMALTENGANO*
	Coatepeque	HOSPITAL COATEPEQUE*
	Mazatenango	HOSPITAL DE MAZATENANGO*
Nicaragua	Managua	HOSPITAL METROPOLITANO VIVIAN PELLAS*
Panama	Panama City	Hospital UCI Adultos y Neomatos*
Peru	Lima	Clínica san Borja Internacional
		Clínica San Judas Tadeo
USA	New York, NY	NYU Hospital Center Helen L and Martin S Kimmel Pavilion *
	Seattle, WA	University of Washington Medical Center*
	Ann Arbor, MI	University of Michigan Medical Center*
	Nashville, TN	Vanderbilt University Medical Center*
	Philadelphia, PA	Hospital of the University of Pennsylvania*
Venezuela	Cagua	Centro Médico Cagua
	Caracas	Clinica Sanitas
	Caracas	Clínica La Urbina
	Pto. Cabello	Clinica San Jose
	San Cristóbal	Policlínica Táchira

*NFPA99

Some references for hospital equipment (Middle East, Africa)

Country	City	Name
Bahrain	Manama	BAHRAIN DEFENCE FORCE HOSPITAL
Egypt	Cairo	Dar El Fouad
		El Galaa Hospital
		Egypt Air hospital
		Al Salam international hospital
		Wadi Al Neel hospital
		Police Hospital Cairo
		Arab contractor Medical Center
		Dar Al Oyoun Hospital
		Asfour Charity Hospital
		Kobri El Koba Hospital
		Dar Al Fouad Hospital Nasr City*
		As-Salam International Hospital*
		Al Azhar University*
	Mansoura	Mansoura University
	El Monofeya	El Araby International Hospital
	Alexandria	Police Hospital Alexandria



Kuwait	Þ	KUWAIT CITY	Þ	SAFAT AMERICAN HOSPITAL
QATAR		DOHA		HAMAD BIN KHALIFA MEDICAL CITY
				HAMAD GENERAL HOSPITAL
				SIDRA MEDICAL AND RESEARCH CENTER
				HEART HOSPITAL
				AL RUMAILAH HOSPITAL
				FALCON CLINIC & HOSPITAL
				WAKRA HOSPITAL
				QATAR ORTHOPEDIC
		DUKHAN		CUBAN HOSPITAL

Al Salam international hospital



Country	City	Name
Saudi-Arabia	Dammam	Maternity and Children Hospital
	Al Khobar	King Fahd Teaching Hospital
	Makkah and Riyadh	King Faisal Hospital
	Najran	Inha University Hospital King Faisal Hospital*
	Riyadh	Prince Sultan Cardiac Center King Saud Bin Abdulaziz University Hospital Princess Noura University Hospital North Riyadh Hospital – 300 Bed* King Khaleed Hospital* Prince Salman Hospital*
	Tabuk	Tabuk Military Hospital*
	Jeddah	King Fahd Hospital*
UAE	ABU DHABI	ETIHAD AIRWAYS EMERGENCY RESPONSE CENTER GDC HOSPITAL AL NOOR HOSPITAL AL RAHBA HOSPITAL SHEIKH KHALIFA MEDICAL CITY
	AL AIN	AL AIN JIMI HOSPITAL TAWAM HOSPITAL
	Dubai	ZAHRA MEDICAL CENTER JALILA CHILDREN SPECIALTY HOSPITAL
	FUJAIRAH	FUJAIRAH HOSPITAL
	SILAA	CILAA COMMINITY HOCDITAL



*NFPA99

Some references for hospital equipment (Asia Pacific, Asia)

Country	_	City	_	Name
China		Beijing		Peking Union Medical College Hospital
				Fuwai Hospital Organization
				Beijing Anzhen Hospital
		Changchun		The 1st Hospital of JiLin University
		Changsha	Þ	XiangYa Hospital of Central South University
		Fuzhou		FuJian Provincial Hospital
		Guangzhou		The 1st hospital of Guangzhou ZhongShan University
		Hangzhou		The 2nd hospital of ZheJiang University
		Jinan		Shandong provincial hospital JiNan Military General Hospital
		Nanchang		The JiangXi Provincial people's hospital
		Shanghui		Zhangshan Hospital Fudan University
		Shanghai		Ruijin Hospotal of Jiaotong University
				TongJi Hospital, TongJi medical college of hust
		Shenzheng		Shenzhen People's Hospital
		,		Haibin Hospital of HongKong University
		Tianjin		Hospital of TianJin Medical University
		Wenzhou		The 1st hospital of WenZhou Medical University
		Wuhan		Hebei Provincial People's Hospital
		Zhengzhou		Henan Provincial People's Hospital
			というないと	
				Beijing Union Medical College Hospital
Hong Kong		Hong Kong	>	Union Hospital Queen Elizabeth Hospital
India	Þ	Bengaluru	Þ	Bhagwan Mahaveer Jain Hospital
		Bhubaneswar		Apollo Hospital
		Gurgaon		Medanta
		Jammu		Govt. Medical College & Hospital
		Kochi		Lourdes Hospital
		110 6111		
		Lucknow		Ram Manohar Lohia
				Ram Manohar Lohia Asian Heart Institute
		Lucknow		Asian Heart Institute
		Lucknow Mumbai		Asian Heart Institute Harkishan Das Hospital
		Lucknow Mumbai Noida		Asian Heart Institute Harkishan Das Hospital Jaypee Hospital
		Lucknow Mumbai		Asian Heart Institute Harkishan Das Hospital

Country	City	Name
Indonesia	Aceh	RS. Umum Daerah Zaenal Abidin
	di Jogyakarta	Teaching Hospital Universitas Gadjah Mada
	Jakarta	Puri Indah Hospital
		Dr. Cipto Mangunkusumo Hospital
		National Brain Center Hospital Cawang
		Siloam MRCC Hospital
		Jakarta Heart Center Hospital
	Kalimantan	RS. Umum Daerah Wahab Syahrani
	Palembang	RS. Umum Moh. Husein
	Riau	Eka Hospital Interational Pakanbaru
	Serpong Tangerang	Eka Hospital
	Tangerang	Omni International Hospital Alam Sutera
	Siquirres	CENTRO DE ATENCION INTEGRAL DE SALUD DE SIQUIRRES
Malaysia	Kuala Lumpur	National Cancer Institute Putrajaya
		General Hospital of Kuala Lumpur
	Malacca	Melaka Straits Medical Centre
	Pahang	Hospital of Islamic International University
	Sabah	Gleneagles Kota Kinabalu
	Selangor	Medical Centre of Malaya University
Mongolia	Ulaanbaatar	International medical center LLC
Pakistan	Karachi	Sindh Institute of Urology and Transplant
runstun	Karachi	Civil Hospital
D		
Republic of Korea	Cheonan	Cheonan Medical Center
	Chuncheon	Kangwon National University Hospital
	Daejeon	Konyang University Hospital
	Incheon	Inha University Hospital
	Jeonju	Chonbuk National University Hospital
	Seogwipo	Seogwipo Medical Center
	Seoul	Seoul National University Hospital
		Seoul Metropolitan Government Seoul National University Boramae Medical Center
		The Catholic University of Korea Seoul St. Mary's Hospital
		Korea University Medical Center
		National Medical Center
		National Police Hospital
		Korea Institute of Radiological & Medical
		Sciences
	Wonju	Severance Hospital
A MINE A		
		The state of the s
100		
	The second second	
	20,100	

Gyeongsang National University Hospital

Singapore Singapore Novena Mount Elisabeth Hospital Khoo Teck Puat Hospital NUH Medical Centre Singapore General Hospital No Teng Fong Hospital No Taipei Mackay Memorial Hospital Tri-Service General Hospital Tri-Service General Hospital Bamrungrad Hospital St. Louis Hospital St. Louis Hospital St. Louis Hospital St. Louis Hospital Huachiaw Hospital Veterans General Hospital Paolo Memorial Sapankaew Deterans General Hospital Lampang Lampang Hospital Phitsanulok Bangkok Hospital Bangkok Hospital Phitsanulok Bangkok Hospital Binh Duong My Phuco General Hospital Binh Duong Province Ann Giang General Hospital Binh Duong Province Hanh Phuc Hospital Hospital Binh Duong From Hanh Phuc Hospital Hospital Ha Noi High Tech Center - Viet Duc Hospital Hospital Fortik Honn My Phan Xich Long Hospital Fortik Honn M	Country	City	Name
NUH Medical Centre Singapore General Hospital Ng Teng Fong Hospital NUH Hospital Taiwan Taichung Tainan National Cheng Kung University Hospital Tri-Service General Hospital Tri-Service General Hospital Tri-Service General Hospital St. Louis Hospital Vichaiyut Hospital St. Louis Hospital Vichaiyut Hospital Huachiaw Hospital Veterans General Hospital Paolo Memorial Sapankaew An Giang Province Bangkok Hospital Lampang Phitsanulok Bangkok Hospital Vietnam An Giang Province Binh Duong My Phuoc General Hospital Binh Duong My Phuoc General Hospital Pand Hospital Binh Duong My Phuoc General Hospital Binh Duong My Phuoc General Hospital Binh Duong Province Hanh Phuc Hospital Binh Duong Province Binh Duong	Singapore	Singapore	Novena Mount Elisabeth Hospital
Singapore General Hospital Ng Teng Fong Hospital NUH Hospital Taiwan Taichung China Medical University Hospital Tainan National Cheng Kung University Hospital Tri-Service General Hospital Tri-Service General Hospital Bangkok Hopital Bumrungrad Hospital Vichaiyut Hospital Vichaiyut Hospital St. Louis Hospital Huachiaw Hospital Huachiaw Hospital Paolo Memorial Sapankaew Chiangmai Bangkok Hospital Lampang Lampang Hospital Phitsanulok Bangkok Hospital Phitsanulok Bangkok Hospital An Giang Province Binh Duong My Phuoc General Hospital Binh Duong My Phuoc General Hospital Can Tho City Can Tho General Hospital Da Nang Family Hospital Ha Noi High Tech Center - Viet Duc Hospital Hospital Hospital Hospital Ha Noi High Tech Center - Viet Duc Hospital Hospital Hospital Hospital Hospital Hospital Hospital Hospital Ha Noi High Tech Center - Viet Duc Hospital H			Khoo Teck Puat Hospital
Ng Teng Fong Hospital NUH Hospital Taiwan Taichung China Medical University Hospital Tainan National Cheng Kung University Hospital Tri-Service General Hospital Tri-Service General Hospital Tri-Service General Hospital Bangkok Siriraj Hospital, Mahidol University Bangkok Hopital Burrungrad Hospital Vichaiyut Hospital St. Louis Hospital Sukumvit Hospital Paolo Memorial Sapankaew Chiangmai Bangkok Hospital Lampang Lampang Hospital Phitsanulok Bangkok Hospital Phitsanulok Bangkok Hospital An Giang Province Binh Duong My Phuc General Hospital Binh Duong Province Hanh Phuc Hospital An Noi High Tech Center - Viet Duc Hospital Ha Noi High Tech Center - Viet Duc Hospital Ha Noi High Tech Center - Viet Duc Hospital Ha Noi High Tech Center - Viet Duc Hospital Ha Noi High Tech Center - Viet Duc Hospital Ha Noi High Tech Center - Viet Duc Hospital			NUH Medical Centre
Taiwan Taichung Tainan National Cheng Kung University Hospital Taipei Mackay Memorial Hospital Tri-Service General Hospital Tri-Service General Hospital Thailand Bangkok Siriraj Hospital, Mahidol University Bangkok Hospital Bumrungrad Hospital Vichaiyut Hospital Sukumvit Hospital Huachiaw Hospital Veterans General Hospital Paolo Memorial Sapankaew Chiangmai Lampang Lampang Hospital Lampang Phitsanulok Bangkok Hospital Lampang An Giang Province Binh Duong My Phuoc General Hospital Binh Duong My Phuoc General Hospital Binh Duong Province Hanh Phuc Hospital Can Tho City Can Tho General Hospital Ha Noi High Tech Center - Viet Duc Hospital Ha Noi High Tech Center - Viet Duc Hospital Ha Noi High Tech Center - Viet Duc Hospital Ha Noi High Tech Center - Viet Duc Hospital Ha Noi High Tech Center - Viet Duc Hospital Ha Noi High Tech Center - Viet Duc Hospital Ha Noi High Tech Center - Viet Duc Hospital Ha Noi High Tech Center - Viet Duc Hospital Fortis Hoan My Phan Xich Long Hospital			Singapore General Hospital
Taiwan Taichung Tainan National Cheng Kung University Hospital Taipei Mackay Memorial Hospital Tri-Service General Hospital Tri-Service General Hospital Thailand Bangkok Siriraj Hospital, Mahidol University Bangkok Hospital Bumrungrad Hospital Vichaiyut Hospital Sukumvit Hospital Huachiaw Hospital Veterans General Hospital Paolo Memorial Sapankaew Chiangmai Lampang Lampang Hospital Lampang Phitsanulok Bangkok Hospital Lampang An Giang Province Binh Duong My Phuoc General Hospital Binh Duong My Phuoc General Hospital Binh Duong Province Hanh Phuc Hospital Can Tho City Can Tho General Hospital Ha Noi High Tech Center - Viet Duc Hospital Ha Noi High Tech Center - Viet Duc Hospital Ha Noi High Tech Center - Viet Duc Hospital Ha Noi High Tech Center - Viet Duc Hospital Ha Noi High Tech Center - Viet Duc Hospital Ha Noi High Tech Center - Viet Duc Hospital Ha Noi High Tech Center - Viet Duc Hospital Ha Noi High Tech Center - Viet Duc Hospital Fortis Hoan My Phan Xich Long Hospital			Ng Teng Fong Hospital
Tainan National Cheng Kung University Hospital Taipei Mackay Memorial Hospital Tri-Service General Hospital Tri-Service General Hospital Bangkok Hopital Bumrungrad Hospital Vichaiyut Hospital St. Louis Hospital Sukumvit Hospital Huachiaw Hospital Veterans General Hospital Paolo Memorial Sapankaew Chiangmai Bangkok Hospital Paolo Memorial Sapankaew An Giang Phitsanulok Bangkok Hospital An Giang Province An Giang General Hospital Binh Duong My Phuc General Hospital Binh Duong Province Hanh Phuc Hospital Binh Duong Province Hanh Phuc Hospital An Giang Province Hanh Phuc Hospital Binh Duong Province Hanh Phuc Hospital An Noi High Tech Center - Viet Duc Hospital Han Noi High Tech Center - Viet Duc Hospital House How Length Hospital Fortis Hoan My Phan Xich Long Hospital Fortis Hoan My Phan Xich Long Hospital			
Taipei Mackay Memorial Hospital Tri-Service General Hospital Tri-Service General Hospital Bangkok Hopital Bumrungrad Hospital Vichaiyut Hospital St. Louis Hospital Sukumvit Hospital Huachiaw Hospital Huachiaw Hospital Paolo Memorial Sapankaew Chiangmai Bangkok Hospital Lampang Lampang Hospital Phitsanulok Bangkok Hospital Phitsanulok Bangkok Hospital An Giang Province Binh Duong My Phuoc General Hospital Binh Duong My Phuoc General Hospital Binh Duong Province Hanh Phuc Hospital Can Tho City Can Tho General Hospital Ha Noi High Tech Center - Viet Duc Hospital High Tech Center - Viet Duc Hospital Ha Noi High Tech Center - Viet Duc Hospital Fortis Hoan My Phan Xich Long Hospital	Taiwan		
Tri-Service General Hospital Thailand Bangkok Siriraj Hospital, Mahidol University Bangkok Hopital Bumrungrad Hospital Vichaiyut Hospital St. Louis Hospital St. Louis Hospital Huachiaw Hospital Huachiaw Hospital Paolo Memorial Sapankaew Chiangmai Lampang Lampang Hospital Lampang Lampang Hospital Phitsanulok Bangkok Hospital Phitsanulok Bangkok Hospital An Giang Province Binh Duong My Phuoc General Hospital Binh Duong My Phuoc General Hospital Binh Duong Province Hanh Phuc Hospital Can Tho City Can Tho General Hospital Ha Noi High Tech Center - Viet Duc Hospital Ha Noi High Tech Center - Viet Duc Hospital Hospital Hospital Hospital Hospital Hospital Ha Noi High Tech Center - Viet Duc Hospital Hospital Hospital Hospital Hospital Hospital Ha Noi High Tech Center - Viet Duc Hospital Fortis Hoan My Phan Xich Long Hospital		Tainan	National Cheng Kung University Hospital
Thailand Bangkok Siriraj Hospital, Mahidol University Bangkok Hopital Bumrungrad Hospital Vichajyut Hospital St. Louis Hospital Sukumvit Hospital Huachiaw Hospital Veterans General Hospital Paolo Memorial Sapankaew Chiangmai Lampang Lampang Hospital Phitsanulok Bangkok Hospital Phitsanulok Bangkok Hospital An Giang Province Binh Duong My Phuoc General Hospital Binh Duong My Phuoc General Hospital Binh Duong Province Hanh Phuc Hospital Can Tho City Can Tho General Hospital Ha Noi High Tech Center - Viet Duc Hospital Ha Noi High Tech Center - Viet Duc Hospital Hospital Hospital Hospital Hospital Hospital Hospital Ha Noi High Tech Center - Viet Duc Hospital Hospital Hospital Fortis Hoan My Phan Xich Long Hospital		Taipei	
Bangkok Hopital Bumrungrad Hospital Vichaiyut Hospital St. Louis Hospital Sukumvit Hospital Huachiaw Hospital Veterans General Hospital Paolo Memorial Sapankaew Chiangmai Lampang Lampang Hospital Phitsanulok Bangkok Hospital Phitsanulok Bangkok Hospital An Giang Province Binh Duong My Phuoc General Hospital Binh Duong Province Hanh Phuc Hospital Can Tho City Can Tho General Hospital Ha Noi High Tech Center - Viet Duc Hospital Ha Noi High Tech Center - Viet Duc Hospital Hospital Hospital Hospital Hospital Hospital Ha Noi High Tech Center - Viet Duc Hospital Hospital Forttis Hoan My Phan Xich Long Hospital		<u> </u>	Tri-Service General Hospital
Bumrungrad Hospital Vichaiyut Hospital St. Louis Hospital Sukumvit Hospital Huachiaw Hospital Veterans General Hospital Paolo Memorial Sapankaew Chiangmai Lampang Lampang Hospital Phitsanulok Bangkok Hospital Phitsanulok Bangkok Hospital Veterans General Hospital Phitsanulok Bangkok Hospital An Giang Province Binh Duong My Phuoc General Hospital Binh Duong Province Hanh Phuc Hospital Can Tho City Can Tho General Hospital Da Nang Family Hospital Ha Noi High Tech Center - Viet Duc Hospital Fortis Hoan My Phan Xich Long Hospital	Thailand	Bangkok	
Vichaiyut Hospital St. Louis Hospital Sukumvit Hospital Huachiaw Hospital Veterans General Hospital Paolo Memorial Sapankaew Bangkok Hospital Lampang Lampang Hospital Phitsanulok Bangkok Hospital Phitsanulok Bangkok Hospital Veterans General Hospital Bangkok Hospital Phitsanulok Bangkok Hospital An Giang Province Binh Duong My Phuoc General Hospital Binh Duong Province Hanh Phuc Hospital Binh Duong Province Hanh Phuc Hospital Can Tho City Can Tho General Hospital Binh Duong Family Hospital Ha Noi High Tech Center - Viet Duc Hospital Ha Noi High Tech Center - Viet Duc Hospital Hospital Fortis Hoan My Phan Xich Long Hospital			Bangkok Hopital
St. Louis Hospital Sukumvit Hospital Huachiaw Hospital Veterans General Hospital Paolo Memorial Sapankaew Bangkok Hospital Lampang Lampang Hospital Phitsanulok Bangkok Hospital Phitsanulok Bangkok Hospital An Giang Province Binh Duong My Phuoc General Hospital Binh Duong Province Can Tho City Can Tho General Hospital Da Nang Family Hospital Ha Noi High Tech Center - Viet Duc Hospital Hospital Hospital Fortis Hoan My Phan Xich Long Hospital			Bumrungrad Hospital
Sukumvit Hospital Huachiaw Hospital Veterans General Hospital Paolo Memorial Sapankaew Bangkok Hospital Lampang Lampang Hospital Phitsanulok Bangkok Hospital Phitsanulok Bangkok Hospital An Giang Province Binh Duong My Phuoc General Hospital Binh Duong Province Hanh Phuc Hospital Can Tho City Can Tho General Hospital Ha Noi High Tech Center - Viet Duc Hospital Ha Noi High Tech Center - Viet Duc Hospital Ha Noi High Tech Center - Viet Duc Hospital Fortis Hoan My Phan Xich Long Hospital			Vichaiyut Hospital
Huachiaw Hospital Veterans General Hospital Paolo Memorial Sapankaew Chiangmai Lampang Lampang Hospital Phitsanulok Bangkok Hospital Phitsanulok Bangkok Hospital An Giang Province Binh Duong Binh Duong My Phuc General Hospital Binh Duong Province Can Tho City Can Tho General Hospital An Qiang Family Hospital Ha Noi High Tech Center - Viet Duc Hospital Ha Noi High Tech Center - Viet Duc Hospital Hoa Lam Shangrila Hospital Fortis Hoan My Phan Xich Long Hospital			St. Louis Hospital
Veterans General Hospital Paolo Memorial Sapankaew Chiangmai Lampang Lampang Hospital Phitsanulok Bangkok Hospital Phitsanulok Bangkok Hospital Bangkok Hospital Vietnam An Giang Province Binh Duong My Phuoc General Hospital Binh Duong Province Hanh Phuc Hospital Can Tho City Can Tho General Hospital Ha Noi High Tech Center - Viet Duc Hospital Ha Noi High Tech Center - Viet Duc Hospital Hoa Lam Shangrila Hospital Fortis Hoan My Phan Xich Long Hospital			Sukumvit Hospital
Paolo Memorial Sapankaew Chiangmai Lampang Lampang Hospital Phitsanulok Bangkok Hospital Phitsanulok Bangkok Hospital Bangkok Hospital Phitsanulok Bangkok Hospital Phitsanulok Bangkok Hospital Bangkok Hospital Vietnam An Giang Province Binh Duong My Phuoc General Hospital Binh Duong Province Hanh Phuc Hospital Can Tho City Can Tho General Hospital Da Nang Family Hospital Ha Noi High Tech Center - Viet Duc Hospital Ha Noi High Tech Center - Viet Duc Hospital Ha Noi High Tech Center - Viet Duc Hospital Ha Noi High Tech Center - Viet Duc Hospital Fortis Hoan My Phan Xich Long Hospital			Huachiaw Hospital
Chiangmai Lampang Lampang Hospital Phitsanulok Bangkok Hospital An Giang Province An Giang General Hospital Binh Duong My Phuoc General Hospital Binh Duong Province Hanh Phuc Hospital Can Tho City Can Tho General Hospital Bangkok Hospital Bangkok Hospital Hann Phuc Hospital Hann Phuc Hospital Ha Noi High Tech Center - Viet Duc Hospital Ha Noi High Tech Center - Viet Duc Hospital Ha Noi High Tech Center - Viet Duc Hospital Fortis Hoan My Phan Xich Long Hospital			Veterans General Hospital
Lampang Lampang Hospital Phitsanulok Bangkok Hospital Bangkok Hospital Bangkok Hospital Vietnam An Giang Province An Giang General Hospital Binh Duong My Phuoc General Hospital Binh Duong Province Hanh Phuc Hospital Can Tho City Can Tho General Hospital Da Nang Family Hospital Ha Noi High Tech Center - Viet Duc Hospital HCMC Hoa Lam Shangrila Hospital Fortis Hoan My Phan Xich Long Hospital Fortis Hoan My Phan Xich Long Hospital			Paolo Memorial Sapankaew
Phitsanulok Bangkok Hospital Bangkok Hospital Wietnam An Giang Province Binh Duong My Phuoc General Hospital Binh Duong Province Can Tho City Can Tho General Hospital Da Nang Family Hospital Ha Noi High Tech Center - Viet Duc Hospital Hoa Lam Shangrila Hospital Fortis Hoan My Phan Xich Long Hospital Fortis Hoan My Phan Xich Long Hospital		Chiangmai	Bangkok Hospital
Bangkok Hospital Vietnam An Giang Province An Giang General Hospital Binh Duong My Phuoc General Hospital Binh Duong Province Hanh Phuc Hospital Can Tho City Can Tho General Hospital Da Nang Family Hospital Ha Noi High Tech Center - Viet Duc Hospital HCMC Hoa Lam Shangrila Hospital Fortis Hoan My Phan Xich Long Hospital		Lampang	Lampang Hospital
Vietnam An Giang Province An Giang General Hospital Binh Duong My Phuoc General Hospital Binh Duong Province Hanh Phuc Hospital Can Tho City Can Tho General Hospital Da Nang Family Hospital Ha Noi High Tech Center - Viet Duc Hospital HCMC Hoa Lam Shangrila Hospital Fortis Hoan My Phan Xich Long Hospital		Phitsanulok	Bangkok Hospital
Binh Duong My Phuoc General Hospital Binh Duong Province Hanh Phuc Hospital Can Tho City Can Tho General Hospital Da Nang Family Hospital Ha Noi High Tech Center - Viet Duc Hospital HCMC Hoa Lam Shangrila Hospital Fortis Hoan My Phan Xich Long Hospital		BANGKOK HOSP	Bangkok Hospital
Binh Duong Province Hanh Phuc Hospital Can Tho City Can Tho General Hospital Da Nang Family Hospital Ha Noi High Tech Center - Viet Duc Hospital HCMC Hoa Lam Shangrila Hospital Fortis Hoan My Phan Xich Long Hospital	Vietnam	An Giang Province	An Giang General Hospital
Can Tho City Can Tho General Hospital Da Nang Family Hospital Ha Noi High Tech Center - Viet Duc Hospital HCMC Hoa Lam Shangrila Hospital Fortis Hoan My Phan Xich Long Hospital		Binh Duong	My Phuoc General Hospital
Can Tho City Can Tho General Hospital Da Nang Family Hospital Ha Noi High Tech Center - Viet Duc Hospital HCMC Hoa Lam Shangrila Hospital Fortis Hoan My Phan Xich Long Hospital		Binh Duong Province	Hanh Phuc Hospital
Da Nang Family Hospital Ha Noi High Tech Center - Viet Duc Hospital HCMC Hoa Lam Shangrila Hospital Fortis Hoan My Phan Xich Long Hospital			
Ha Noi High Tech Center - Viet Duc Hospital HCMC Hoa Lam Shangrila Hospital Fortis Hoan My Phan Xich Long Hospital		•	·
HCMC Hoa Lam Shangrila Hospital Fortis Hoan My Phan Xich Long Hospital		•	
Fortis Hoan My Phan Xich Long Hospital			
,			
		Hue	Phong Dien General Hospital



Bender GmbH & Co. KG

P.O.Box 1161 • 35301 Gruenberg • Germany Londorfer Straße 65 • 35305 Gruenberg • Germany Tel.: +49 6401 807-0 • Fax: +49 6401 807-259 E-mail: info@bender.de • www.bender.de

